













HELB EMPLOYERS CREED

i. DISCLOSE

Notify HELB on recruitment of a loanee.

ii. DEDUCT

Deduct student loan as instructed by HELB.

iii. DISCHARGE

Remit loan repayment by 15th of the following month in the manner prescribed by HELB.

For more information, log on to the Employers portal and Keep the Dream Alive.

www.helb.co.ke
 Anniversary Towers University Way USSD *642#

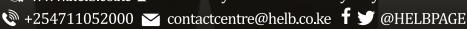












TABLE OF **CONTENTS**

KEY BOARD INFORMATION AND MANAGEMENT	02
THE BOARD OF DIRECTORS	05
MANAGEMENT TEAM	08
REPORT OF THE CHIEF EXECUTIVE OFFICER	17
CORPORATE GOVERNANCE STATEMENT	24
MANAGEMENT DISCUSSION AND ANALYSIS	28
CORPORATE SOCIAL RESPONSIBILITY STATEMENT/SUSTAINABILITY REPORTING	30
REPORT OF THE DIRECTORS	33
STATEMENT OF DIRECTORS' RESPONSIBILITIES	34
REPORT OF THE INDEPENDENT AUDITORS ON THE ACCOUNTS OF HIGHER	35
EDUCATION LOANS BOARD	
STATEMENT OF FINANCIAL PERFORMANCE FOR THE YEAR ENDED 30 JUNE 2017	40
STATEMENT OF FINANCIAL POSITION AS AT 30 JUNE 2017	41
STATEMENT OF CHANGES IN NET ASSETS	42
STATEMENT OF CASH FLOWS FOR THE YEAR ENDED 30 JUNE 2017	43
STATEMENT OF COMPARISON OF BUDGET AND ACTUAL AMO.UNTS YEAR ENDED	44
30 JUNE, 2017	
NOTES TO THE FINANCIAL STATEMENTS	46
PROGRESS ON FOLLOW UP OF AUDITOR RECOMMENDATIONS	63
APPENDIX 1: PROJECTS IMPLEMENTED BY THE ENTITY	64
APPENDIX 3: RECORDING OF TRANSFERS FROM OTHER GOVERNMENT ENTITIES	65















a. Incorporation

The Higher Education Loans Board (HELB) is a statutory body established in July 1995 by an Act of Parliament 'Higher Education Loans Board Act' Cap 213A. It is a state corporation in the ministry of Education. The Board is domiciled and operates within the republic of Kenya. It is governed by Board of Directors and headed by the Chief Executive Officer and Board Secretary who is responsible for general policy and strategic direction of the Board. He the Secretary to the Board of Directors.

b. Principal Activity

As stipulated in the Higher Education Loans Act of 1995 the objective and the purpose for which Board was established is "for the management of a fund to be used for granting loans to assist Kenyans students to obtain higher education at recognized institutions within and outside Kenya and for matters incidental thereto and connected there with"

Specific Mandates

Section six of the HELB Act states the functions of the Board as follows:-

- Formulate sound policies for regulating the management of the Fund;
- Solicit for funds and other assistance to promote the functions of the Board;
- Set the criteria and conditions governing the granting of loans including the rate of interest and recovery of loans:
- Receive any gift, donation, grants or endowments made to the Board, and to make legitimate disbursements there from;
- Establish and maintain links with other persons, bodies or organizations within or outside Kenya, as the Board may consider appropriate for the furtherance of its purposes;
- Enter into contract with financial institutions for the purpose of loan disbursement and recovery;
- Grant loans out of the Fund either with or without security, as the Board may deem fit, to any eligible person to enable or assist any student, to meet the cost of higher education;
- Determine the maximum number of eligible persons or students to be granted loans in any one particular year; Invest any surplus funds not currently required for the
- purpose of the Board in any investment authorized by law for investment of trust funds with power from time to time to vary or realize those investments;

- With the consent of the minister, to set up and expend such other funds as may from time to time be required;
 Receive and consider all loan applications from eligible
- persons or students wishing to be considered for the award of higher education loans, and to approve, withhold or reject such requests in accordance with the provisions of the Act;
 - Borrow such monies from such sources and in such
- amounts as may be approved by the Minister with the concurrence of the Treasury and to secure such loans in such manner as they deem fit;
 - Take insurance cover for risky loans such as death,
- incapacity or inability to pay, as the Board deems fit;
 Establish and award bursaries and scholarships which
- it may consider necessary for promotion of the objectives and functions of the Board;
 - Perform any other functions relating to the granting of
- students' loans in accordance with the provisions of the Act:
 - Perform and exercise all other functions and powers
- · conferred on the Board by this Act.

c. Key Management

The Board's day to day management is under the following organs

- 1. Board of Directors
- 2. CEO and Board Secretary
- 3. Management

d. Fiduciary Management

The key management personnel who held office during the financial year ended 30th June 2017 and who had direct fiduciary responsibility were:

- 1. Chief Executive Officer & Board Secretary Mr. Charles M. Ringera
- 2. Chief Finance Officer
 - Mr. Shem A. Gichimu
- 3. Chief Operations Officer Mr. Geoffrey O. Monari
- Chief Strategy and Customer Experience Officer
 Mrs. Mary Wachira-Muchee
- 5. Manager, Human Resource & Administration Mrs. Madrine Mburu
- 6. Manager, Finance
 - Ms. Kerin Lidoroh
- 7. Ag. Manager, Loan Repayment & Recovery Mr. Naftal Michira
- 8. Manager, Lending
 - Mrs. Esther Michieka
- Ag. Chief Information Officer Mr. Josphat K. Nzuki
- 10.Manager, Legal Services

Mrs. Bernadette N. Masinde













- 12. Manager, External Resources & Fund Management Mr. James Gachari
- 13. Manager, CC & Customer Experience Mrs. Wavinya Muigai
- 14. Ass. Manager, Procurement & Logistics Mrs. Phyllis Kipruto

e. Fiduciary Oversight Arrangements

The key fiduciary oversight committees of the board for the financial year 2016/2017 and their respective functions are outlined as below:

i. Loans Disbursement and Recovery Committee

- To formulate policies for sound management of loan disbursement and loan recovery processes;
- To formulate policies for sound management of the scholarship facility.
- To formulate and recommend for approval the criteria to be used in loan allocation/award;
- To formulate policies and conditions to guide the process of loan waivers.
- To submit to the Board quarterly reports on the activities of the Committee with regard to disbursement and recovery performance;
- To review the Credit management and scholarship policy on a regular basis;
- To hold meetings on a quarterly basis or as may need demands:
- Provide oversight of the risk management framework for controlling credit risks arising from ongoing lending activities in both the undergraduate and postgraduate loan:
- Monitor the loan portfolio quality and, in particular arrears performance
- Perform any other function assigned by the Board.

ii. Loans Disbursement and Recovery Committee

- · To review and recommend approval of policies and conditions for sound management of the financial processes and operations;
- To review and report to the Board on the annual audited accounts:
- To review and recommend approval of policies and conditions for sound management of HELB's property and financial investments;
- · To formulate policies and conditions for sound management of the HELB Human Resources;
- To formulate policies and conditions for sound management of the HELB Funds;
- To formulate policies and conditions for sound management of the HELB ICT systems;

• To submit to the Board of Directors quarterly reports on the activities of the Committee;

iii. Audit, Risk Management & Compliance Committee.

- Assist the Chief Executive Officer (CEO) in enhancing internal controls in order to improve efficiency, transparency and accountability in the management of HELB's resources:
- Examine internal and external audit reports and recommendations after management response to ensure action is taken;
- Follow up to ensure positive action is taken to resolve unsettled and unimplemented Public Accounts and Public Investment Committees' (PAC/PIC) recommendations. In this regard, there shall be in place adequate mechanisms of enabling the audit committee facilitate adequate disposal of all PAC/ PIC recommendations;
- Provide oversight on HELB risk management processes:
- Enhance communication between Management, Internal and External Audit and fostering an effective internal audit function;
- Any other duties set out in the Audit committee charter.

f. Board Headquarters

18th Floor, Anniversary Towers, University Way, P. O. Box 69489-00400, Nairobi - Kenya.

g. Board Contacts

Telephone: (020) 2278000 Cell phone: 0711052000 Email: ceo@helb.co.ke Website: www.helb.co.ke twitter.com/HELBpage facebook.com/HELBpage Linkedin.com/higher-education-loans-board

h. HELB Bankers

- Kenya Commercial Bank Limited, University Way Branch, Nairobi.
- Equity Bank Limited, Equity Centre Branch, Upper hill, Nairobi
- 3. Citibank Limited, Upperhill Branch, Nairobi.
- Standard Chartered Bank Kenya Limited, Koinange Street Branch, Nairobi.













Co-operative Bank of Kenya Limited, University Way Branch, Nairobi

ANNUAL REPORT AND FINANCIAL STATEMENTS FOR THE YEAR ENDED 30 JUNE 2017

- Barclays Bank of Kenya Limited, Business Centre, Barclays Plaza, Nairobi
- Housing Finance Limited, Koinange Street Branch, Nairobi
- Family Bank Limited Family Bank Towers Branch, Nairobi.
- i. Independent Auditors

The Auditor General, Anniversary Towers, University Way, P.O. Box 30084-00100, Nairobi, Kenya.

- Chase Bank Limited Delta Branch, Westlands, Nairobi.
- Jamii Bora Bank Limited Koinange Street Branch, Nairobi
- NIC Bank Limited Upper hill Branch, Nairobi
- 12. National Bank Limited Harambee Avenue Branch, Nairobi
- j. Principal Legal Adviser

The Attorney General, State Law Office, Harambee Avenue, P.O. Box 40112-00200. Nairobi, Kenya.



The beautiful thing about learning is that no one can take it away from you

B. B. King













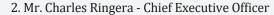






1. D. Ndegwa Wachira - Chairman of the Board

Mr. Wachira holds a B.Sc from University of Nairobi, M.Sc. (Economics and Business Management) and Postgraduate Diploma in Agricultural Economics both from the University of New England, Australia. He is also a graduate in Finance and Banking from Cornell University, Ithaca, USA where he studied as a Hubert H Humphrey Scholar. His competence lies in Corporate Strategic Planning and Management, Commercial Banking, Financial Modelling, risk & compliance, Economic Analysis and Governance, among other areas of specialization. Mr. Wachira is also a member of the Institute of Directors (Kenya Chapter) and a Fellow of Kenya Institute of Management.



Mr. Ringera is the Chief Executive Officer of Higher Education Loans Board. He is a seasoned banker with over 20 years' experience gained at the Central Bank of Kenya and other banks. He holds a BSc. degree in Applied Accounting and an MBA in Strategic Management. He is a professional accountant, CPA (K), and a Fellow of the Association of Certified Chartered Accountants (FCCA). He also holds an Advanced Diploma in Risk Management in Banking/Finance by KPMG Sweden. He was born in 1969.





3. Prof. Timothy Wachira - Representing Private Universities

Prof. Wachira is the Vice chancellor of Daystar University. He has a doctoral degree in Public Health from University of Nairobi. He also served as the Vice Chancellor St Paul's University in 2004 to 2010. He has served as a General Secretary FOCUS, Senior Medical Research Scientist, AMREF, Lecturer University Nairobi and a Senior Research Scientist KARI.



Prof. Some is the Chief Executive Officer of the Commission for University Education. He holds a PhD from University of Newcastle - upon Tyne, U.K., M.Sc from Cranfield University and B.Sc. (Hons) from University of Newcastle-upon Tyne, UK. He is a former Vice-Chancellor of Moi University and is a member of a number of boards, including the Higher Education Loans Board and Family Bank Limited. He also served as a member and founder Chairman of the Board of Kenya Medical Training Colleges. He was born in 1956.

















5. Jacqueline A. Mugo - CEO Federation Of Kenya Employers

Mrs. Mugo is the Chief Executive Officer, Federation of Kenya employers. She holds a Bachelor of Laws (University of Nairobi) and a Higher Diploma in HRM, Institute of Personnel Management. Her key expertise lies in employee relations and human resources management. She has worked in different capacities including being the resident magistrate, judicial department, Regional Human Resources Operations Manager Unilever Kenya Limited, head of human resources, Kenya Airways limited. She serves as a Board member of Member of Governing Body, ILO, Council Member, Pan-African Employers' Confederation (PEC), Trustee, National Social Security Fund (NSSF) Board of Trustees, Higher Education Loans Board, Labor Advisory Board, National Industrial Training Council and Productivity Centre of Kenya.



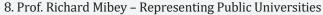
Ezra holds a Bachelor of Commerce, and Masters of Commerce Business Administration from Mohan Lal Sukhadia, India. He worked as a senior finance officer in the former Local Government Ministry for 15 years until 2006 and later in the EAC, Commerce and Tourism, Trade Ministries. He is currently in the Ministry of Education in the state department for university education.





7. Mr. Charles Onami Maranga – Independent Member

Charles holds a BA (Hons) Sociology and Government (University of Nairobi) Kenya and a MSC Business Studies - HR Option (University of Salford) United Kingdom. Charles has over 25 years' experience in Human Resource Management. He has worked as Director HR in KCB and CBK; Head of Human Resources Barclays and Kenya Airways and is currently the CEO/Managing Partner-Human Capital Consultancy LTD (HCMC)



Prof. Mibey is a Kenyan academic, research scientist and university administrator. He holds a BA, Biology from Warren Wilson College, Swannanoa, NC, USA; MSc Biology from Appalachian State University, Boone, NC USA; MSc in Plant Pathology and a D.Ed. in Agricultural Education and Extension (Speciality in Plant Pathology) from Oklahoma State University, Stillwater, OK USA; and a PhD in Mycology from University of Nairobi. He has over 35 years teaching and scholarly experience.









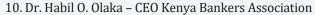






9. Mr. George K. Gichuru - The National Treasury

George holds a Bachelor of Commerce (Accounting) and an MBA Finance from the University of Nairobi. He is also a CPA (K) and a member of the Institute of Public Accountants of Kenya (ICPAK). He is a career accountant having worked in various District Treasuries for 17 years. He has also been Head of Accounting Division at the Ministry of Industrialization and Ministry of Public Works. He is the current Head of Accounting Division at the National Treasury.



Habil Olaka is the Chief Executive Officer of the Kenya Bankers Association since October 2010. He holds a first class honors BSc Degree in Electrical Engineering from University of Nairobi and an MBA in Finance from the Manchester Business School in the UK. He is a member of ICPAK and a seasoned banker





11. Mrs. Grace Kemei - Independent Member

Grace Kemei holds a Master of Business of Administration (MBA) - USIU; Master of Laws Degree - the University of Nairobi; Higher National Diploma in Human Resources Management (IHRM-K); Higher National Diploma in Legal Studies -Kenya School of Law and a Bachelor of Laws (LLB) from the University of Nairobi. She is an Advocate of the High Court of Kenya, a Member, Law Society of Kenya, a Member, Certified Public Secretaries of Kenya CPS (K), a Full member, Institute of Human Resources Management (HRM), a Member of Commonwealth Lawyers Association (CLA) and a Member, Kenya Institute of Management (KIM) She was Group Chief Executive Officer of Sovereign Group Limited. She is currently running a private law practice J.G Kemei & Associates.











III. **MANAGEMENT TEAM**



MR. CHARLES M. RINGERA - CHIEF EXECUTIVE **OFFICER & BOARD SECRETARY**

Charles is a seasoned banker with over 23 years' practical banking experience that cuts across all facets of central and commercial banking. He formerly worked as a regulator with the Central Bank of Kenya (CBK) in various capacities, as a bank examiner, Kisumu Branch, Finance, Audit and National Debt. While he was with CBK, Charles was seconded to Deposit Protection Fund Board (DPFB), now Kenya Deposit Insurance Corporation (KDIC) and did statutory and recovery management in a couple of ailing financial institutions namely - Trust Bank, Kenya Finance Bank, Pan African Bank Group, Euro Bank and Delphis (now Oriental) Commercial Bank. Charles moved to Co-operative Bank in 2004 initially as Senior Credit Risk Analyst before being deployed to Enterprise-wide Risk Management as a senior manager to lay foundation for Risk management for the bank as per the Central Bank's Risk Management Guidelines and Basel II Accord.

In 2006 Charles moved to KCB Banking Group as Head, Group Operational Risk & Compliance supporting - Kenya, Tanzania, Southern Sudan, Uganda, Rwanda & Burundi. Charles was central in formulation of the Group's ERM Framework that supported Operational, Credit, Market and Compliance Risk management process across the Group. Charles oversaw the implementation of the Bank's Risk framework across the group through identification, assessment, monitoring & reporting, risk control and mitigation plans enabling the Bank treble profitability with an admirable EPS and enter new markets in all the six East African countries.

He assumed HELB leadership in March 2013 with a focus to converting the organization to a Human Capital development financial Institution (DFI) by restructuring the Institution's capital base and enhance alternative resource mobilization to reorganize the current balance

sheet and double it to over USD850m or Kshs. 85Billion supporting at least 40% of students enrolled in higher education by the year 2018 as part of sustainable development goals in education.

Charles holds Bachelors of Science in Applied Accounting and an MBA in strategic management. He is a professional accountant holding a CPA (K) and a Fellow of Association of Certified Chartered Accountants, FCCA. He also holds an Advanced Diploma Risk Management in Banking/Finance by KPMG Sweden



MR. SHEM ANDREW GICHIMU - CHIEF FINANCE **OFFICER**

Shem is the Head of Finance. He has over 24 years' experience in the field of finance. He previously worked for the Credit Reference Bureau Africa Limited as the Group Finance Manager. He holds a B.Com [Accounting] from University of Nairobi and an MBA [Strategic Management] from the same University. In addition, he is a Certified Public Accountant of Kenya [CPA-K].



MR. GEOFFREY O. MONARI - CHIEF OPERATIONS **OFFICER**

Geoffrey has served the Board in various capacities as an Assistant Loans Officer, Loans Officer and Senior Loans













Officer from 1997 when he joined the Board. He has 20 years working experience in various positions at the Board. Geoffrey has been the team leader of the Operations Division which oversees the Documentation, Lending, Institutional Relations and Debt Management departments since December 2016. He has attended several courses on Credit/Debt Management both locally and internationally, prosecution/investigation among other trainings key to the delivery of his current position. Besides, he is also an ISO 9001-2008 Internal Auditor. He is the patron of HELB Sacco and a trustee of HELB Staff Retirement Scheme. He is a member of the Institute of Directors of Kenya and a Non-Executive Director at the Institute of Economic Affairs. He is an alumnus of the Strathmore Business School Senior Management Leadership Programme. He holds a B. Com degree and Master of Business Administration degree from Jomo Kenyatta University of Agriculture and Technology.



MRS. MARY WACHIRA-MUCHEE - CHIEF STRATEGY AND CUSTOMER EXPERIENCE OFFICER

Mary is the Head of Research Strategy and Planning. She has over 20 years of experience in the field of Finance. She joined HELB at inception in 1996 as an accountant in charge of Operations. Before joining HELB, she worked in National Housing Corporation from 1990-1996 in various positions up to Senior Accountant (Cost & Management section). She holds a Bachelor of Commerce degree (Accounting option) from the University of Nairobi and an MBA (Finance) from the same University. In addition she is a Certified Public Accountant of Kenya (CPA-K), a Certified Investment and Security Analyst as well as a member of Institute of Investment Professionals of East Africa (formerly Certified Financial Analyst of East Africa).



MADRINE MBURU - MANAGER, HUMAN **RESOURCE & ADMINISTRATION**

Madrine is the Human Resource Manager. She has over 20 years' experience in Human Resources. She joined the Board from the University of Nairobi where she was the Assistant Manager Human Resources and has risen through the ranks to her current position. She holds an MBA (Human Resource) from Kenyatta University and Bachelor of Arts from University of Nairobi. She has attended several key trainings and seminars that are key to her current position. Madrine also steers the HIV/AIDS committee of the Board. She is an active member of the Institute of Human Resources Management.



MS. KERIN LIDOROH – MANAGER. FINANCE

Kerin is the Finance Manager. She has over 20 years' experience in the field of Finance and Accountancy. She is a Certified Public Accountant of Kenya [CPAK] and a member of ICPAK. She holds a Master's Degree in Business Administration (Finance) from University of Nairobi and a Bachelors degree in Commerce (Accounting Option) from Catholic University of Eastern Africa. She has served the Board in various capacities as an Accounts Assistant, Financial Accountant and Assistant Manager, Finance since 1998 when she joined the Board. She previously worked in the hospital and hotel sector.













MR. NAFTAL MICHIRA - AG. MANAGER, LOAN **REPAYMENT & RECOVERY**

Naftal has served the Board in various capacities as an Assistant Loans Officer, Loans Officer and Senior Loans Officer from 1998 when he joined the Board. He has 20 years working experience in various positions at the Board. He has attended several courses on Credit/Debt both locally Management and internationally, prosecution/investigation among other trainings key to the delivery of his current position. He holds a Bachelor of Education degree (Moi University) and Master of Education degree from Catholic University of Eastern Africa and currently pursuing PhD. in Educational Management, Maasai Mara University.



MRS. ESTHER NYABONYI MICHIEKA - MANAGER, **LENDING**

Esther is the Lending Manager. She has over 20 years' experience in the field of education. She joined the Board from Kenya Institute of Education, where she served as Senior Curriculum Developer and monitoring and evaluating the same at national level. She conducted research and evaluation on curriculum in African regional level. At the Board, she has risen through the ranks from being Loans Inspector, Senior Loans Inspector, Senior Loans Recovery Inspector, and Recovery Manager.

Mrs. Esther Michieka has attended professional courses in various fields. She is a professional counselor. She holds an M.A degree from the University of Nairobi, a Bachelor of Education degree and a Postgraduate Diploma in Education from the same University.



MR. JOSPHAT NZUKI - AG. CHIEF, INFORMATION **OFFICER**

Josphat K. Nzuki is the Acting ICT Manager. He has over 20 years' experience in Information Technology practice spanning key areas of Data Analysis, Systems Analysis and design, Software Development, Database Administration, policy formulation, ICT infrastructure and security Management. He joined the Board from the Bidco (K) Ltd whereas the data and systems analyst he has been instrumental sustaining the growth of ICT agenda at HELB. He holds a B.Sc. Information Sciences (IT) from Moi University ,Oracle DBA certifications, CCNA, WEB development and He is Currently finalizing his research for his Master of Science Information Systems degree (MIS) University of Nairobi. He is a fellow of the Computer Society of Kenya.



MRS. BERNADETTE N. MASINDE - MANAGER, LEGAL **SERVICES**















Bernadette is the Legal Services Manager. She holds an LLB (Hons) from the University of Nairobi, a Diploma in Law from the Kenya School of Law and is currently pursuing LLM (Commercial Law option). She is a Certified Public Secretary (K). She is a member of the Law Society of Kenya and the Law Society of East Africa. She has post qualification experience of over 20 years. Prior to joining HELB, she worked with FIDA and ICJ before joining private law practice. She joined HELB as a Legal officer and progressed to the current post of Legal Services Manager. She has spearheaded and manages the legal function of the



MRS. WAVINYA MUIGAI - MANAGER, CORPORATE **COMMUNICATION & CUSTOMER EXPERIENCE**

Wavinya is the Board's Corporate Communication and Customer Experience Manager. She joined the Board from KCB where she worked as a Customer Service Manager, Brand Marketing Manager for differentiated products as well as the Retail Service Experience Manager focusing on customer experience in KCB Kenya Branches. She also worked as an Account Manager and Assistant General Manager with the Marriott hotels. She therefore joins the Board with solid experience in customer experience and communication. She holds a MSc. Management [Friends University, Wichita KS USA] and a BSc Hotel Management [USIU-A]. She is also an active member in the Institute of Customer Service [ICS] - Kenya



MR. JUSTUS K MWANGI - HEAD OF INTERNAL AUDIT, RISK MANAGEMENT AND COMPLIANCE

Justus is the Board's Head of Internal Audit, Risk Management & Compliance. He joined the Board from the National Gender & Equality Commission where he was the Head of Internal Audit. He also worked as an Internal Auditor with the Ethics & Anti-Corruption Commission (EACC) and Financial and Information Systems Auditor with the Kenya National Audit Office (KENAO). He holds MBA Finance (UoN), BA AGBM [Egerton University], CPA (K) and CISA. Justus is an active member of ICPAK and ISACA.



MR. JAMES MAINA GACHARI - MANAGER, EXTERNAL **RESOURCES & FUND MANAGEMENT**

James is the Board's Fund Manager. He joined the Board from CPF (formally Local Authorities Pension Trust (LAPTRUST)) where he was Investment Manager specializing Investment Accounting and Management. He also worked as Accountant - Pensions & Life with Madison Insurance Company Limited and Investment Officer with Madison Asset Management Services Limited. He joins the board with a wealth of experience in Fund Management. He holds MBA Finance [USIU - Africa], BA Economics [UoN] and CPA (K). James is an active member of ICPAK and is graduate degree currently pursuing post Entrepreneurship at Jomo Kenyatta University Agriculture and Technology [JKUAT].











ANNUAL REPORT AND FINANCIAL STATEMENTS FOR THE YEAR ENDED 30 JUNE 2017



MRS. PHYLLIS J. KIPRUTO - ASST. MANAGER **PROCUREMENT**

Phyllis is the Assistant Manager Procurement. She joined HELB from the Postal Corporation of Kenya where she worked as Assistant Manager Procurement. She holds a Bachelor of Science degree from Egerton University and a Diploma in Purchasing & Supplies Management from the Kenya Institute of Management (KIM). She is a licensed supplies practitioner and a member in good standing of the Kenya Institute of Supplies Management (KISM). She has a post qualification experience of 27 years in Procurement, Stores and Disposal management and has spearheaded and manages the Procurement, Stores and Disposal functions.

When you educate one person you can change a life, when you educate many you can change the world.

Shai Reshef













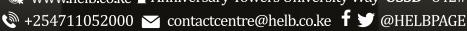


HELB EMPOWERED THEM TO SERVE YOU. NOW YOU SERVE THEM.

All employers must ensure that they are compliant with HELB regulations by Disclosing, Deducting and Discharging student loan remittances by the 15th of the following month.

Keep the Dream Alive. Help Educate Tomorrow.

EMPOWERING DREAMS



















CHAIRMAN'S STATEMENT IV.


Gaining Momentum in Higher Education

According to Sustainable Development Goal (SDG) 4 there is need for holistic and lifelong approach in dealing with all levels of education from pre-school to higher education. This goal requires that the interrelations in these levels of education need to be considered when formulating and implementing the education policies and programmes. This is the reason why the Higher Education Loans Board (HELB) is always at the forefronts in ensuring increased access and equity to Post-secondary education by providing financial facilitation through Loans, Bursaries and Scholarships to Kenyans enrolled in institutions of higher learning.

At the same time, the African Union Agenda 2063 Aspiration 6, number 57 designates that youth unemployment will be eliminated, and Africa's youth guaranteed full access to education, training, skills and technology, health services, jobs and economic opportunities, recreational and cultural activities as well as financial means and all necessary resources to allow them to realize their full potential. In the Kenyan Vision 2030, education is prescribed as a key target and enabler under the Social Pillar which emphasizes on social protection and development. Subsequently, the Government continues to invest heavily in the education sector in line with these objectives. To enable the government achieve Vision 2030 there is need to have the right skills and this is the reason why the government continues to lay more emphasis on Technical and Vocational training (TVET) to enhance skill development for national human resource availability, job creation by preparing young entrepreneurs as well as ensuring that the middle level economy is sustained. HELB continues to facilitate this goal by providing financial facilitation in form of loans and bursaries to Kenyans enrolled in TVET institutions.

The ongoing education sector reforms are aimed at improving quality and relevance in our education systems to ensure that the skills acquired by the graduate are value adding to the economy. These reforms are reflected in the ongoing streamlining of curriculum at all levels of education as well as improve the management of the examinations. The first fruits of these reforms were observed in the 2017 Kenya Certificate of Secondary Education (KSCE) results which saw a decline in the number of students who attained a mean grade of C+ and above from 165,766 in 2015 to 88,000 in 2017. All the qualifying students in 2017, were admitted into the public















and private universities under the government sponsored programmes while the majority of those attaining a mean grade of C and below were expected to be admitted into the TVET institutions for diploma courses to enable them provide the much needed technical skills for the growth of the economy as stipulated under Vision 2030 objectives. Access to higher education is viewed as the key weapon of getting out of the poverty trap as well as improved individual standards of living.

To ensure that the country does not lose the potential of the youth who are not admitted to the universities, the government has continued to allocate resources for TVET student loans and bursaries which are managed by HELB. This heavy investment in education is imperative so as to develop skilled and employable human capital. HELB, through the mandate assigned to it by the Government has remained focused for the last twenty two (22) years on providing financial interventions to an increasing number of youth pursuing higher education. Today, the country boasts of over 600,000 students enrolled in our public and private universities in addition to over 100,000 students enrolled in TVET colleges bringing the total number of students enrolled in institutions of higher learning to over 700,000. In 2016/2017, HELB financed a total of 227,399 students at a cost of Kshs.10.1 Billion compared to 197,436 students financed in 2015/2016 at a cost of Kshs.8.03 Billion. However, HELB is currently only able to finance a third of the students enrolled in institutions of higher learning due to financial constraints.

Board Performance

The financial year 2016/2017 marked the fourth year of implementing the 2013-2018 strategic plans. Despite the macro-economic challenges, the Board recorded an appreciable implementation level of 74% of the targeted activities for the period. Loan recoveries recorded a new high of Kshs.4.06 Billion.

Four years ago the government transferred the management of the TVET bursary to HELB due to the elaborate infrastructure that the Board has put in place in management of student financial aid. In 2016/2017 financial year, the government increased funding for TVET students to Kshs.900 Million up from Kshs.300 Million in 2015/2016 to be disbursed as loans to students in TVET institution that are under the Ministry of Education. HELB is committed to continuously create the awareness of the funding availability for students in TVET programmes in order to play the role of enhancing the completion rates in tertiary colleges. We as a Board will continue engaging the Government and development partners for more funding so that all needy students are adequately financially supported to enhance the enrollment and the completion

rate from these TVET institutions.

To ensure that all critical skills required in our economy are available and taking into consideration the competing demand for exchequer funding from other basic necessity of our nation including and not limited to health, basic education and security, we have commenced discussing with players in various sectors to partner with us and establish a sustainable revolving fund key among them Accountancy, Medical, Oil & Gas, Aviation and Power sector. This is anchored on one of the pillars in our strategic plan on resource mobilization to supplement the exchequer allocation which has continued to grow at a lower rate than the growth of loan demand due to increase in the number of students enrolled in institutions of higher learning and the continued increase in fees charged by the institutions as well as increased cost of living. Other ongoing discussions have been with the County Governments, Constituency Development Funds, Corporate foundations, donors and individuals. These efforts are aimed at creating sustainability in higher education financing. The discussions are bearing positive fruits and remain a key focus area for the Board in the coming years.

Embedding Corporate Governance

The Higher Education Loans Board continues to play its role as a leader in financing higher education in Kenya and beyond. To this end, the Board has put in place committees of the Board of Directors and Management to spearhead effective delivery of its mandate. These

committees are the Audit, Risk Management and Compliance, Loans Disbursement and Recovery, Finance, Staff and General Purpose committees. These committees are important to the Board as they ensure attention remains focused on critical aspects of its function in fulfillment of its mandate and thus ultimately contribute in meeting both our objectives and our customers' expectations without interfering with or impeding the operation of the organization.

Future Outlook

The HELB Act CAP213A which was enacted in 1995 has been found insufficient in the transformation journey of HELB to a Development Financial Institution (DFI) as recommended by the Presidential Taskforce on Parastatal reforms. To facilitate these reforms the Board is in the process of reviewing its Act.

In conclusion, I wish to take this opportunity to appreciate support from the Government of Kenya, fellow Directors, staff and management, customers, our funding partners and all stakeholders for their support during the year under review. The Board shall remain committed to transforming the lives of Kenyans by providing affordable loans to



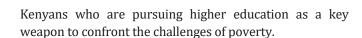












ANNUAL REPORT AND FINANCIAL STATEMENTS FOR THE YEAR ENDED 30 JUNE 2017

D. Ndegwa Wachira Chairman, Board of Directors



Martin Luther King Jr.













Kenya's GDP growth is projected to decelerate to 5.5%, a 0.5 percentage point mark down from the 2016 forecast, according to the World Bank's Kenya Economic Update (KEU). Consistent with its robust performance and economic resilience in recent years, the economic growth in Kenya was solid in 2016, coming in at an estimated 5.9%—a five-year high. This has been supported by a stable macroeconomic

environment, low oil prices, earlier favorable harvest, rebound in tourism, strong remittance inflows, and an ambitious public investment drive.

Nonetheless, Kenya is currently facing headwinds that are likely to dampen GDP growth in 2017. Firstly, the ongoing drought which has led to crop failure, dying herds of livestock, and increased food insecurity. Further, with hydropower being the cheapest source of energy in Kenya, poor rains increase energy costs, their effects spilling over to other sectors. The rise of in food and energy prices drove inflation to a five-year high of 10.3% in March 2017. Secondly, Kenya faces a marked slowdown in credit growth to the private sector. At 4.3%, this remains well below the ten-year average of 19% and is weighing on private investment and household consumption. Thirdly, as a net oil importer, the rise in global oil prices compared to the lows of 2016 has a dampening effect on economic activity. Fourthly the upcoming general election later in 2017 will continue to have an impact on direct foreign investment that will compromise the ability of the economy to create jobs which in effect will compromise HELB's efforts in loan recovery. However, in the

medium term, economic growth is projected to rebound to 5.8% in 2018 and 6.1% in 2019, consistent with Kenya's

underlying growth potential.















But while the medium- to long-term outlook appears favorable, Kenya's economy remains vulnerable to downside risks. These include potential for fiscal slippages, a more prolonged drought in 2017, and external risks from a weaker than expected growth amongst Kenya's trading partners, as well as uncertainties related to US interest rate hikes and the resultant stronger dollar.

Finishing strong on implementation of the 5 Year *Corporate Plan 2013 - 2018*

The 5 year Corporate Plan comes to an end in years' time ie 2018. The HELB Strategic Plan 2013 – 2018 (Revised) is in the 4th (fourth) year 2016/17 of its implementation to attune to current micro and macroeconomic/education developments. 56.4% of the strategic plans had been achieved while 40.9% of the activities were ongoing and rolled into the final year. Overall 97.3% of the activities were completed and ongoing leaving only 2.7% of the strategies as un-done. We remain focused on completing the plan by the end of 2017/18 financial year to usher in a New Year Corporate plan.

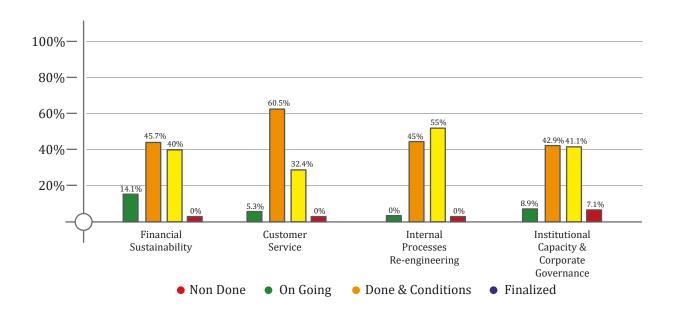
The table below shows the implementation status for activities as at 30th June 2017. The highlights being;

- 1. An overall finalization rate of 8.1% (12 out of 149) of the activities planned has been achieved as at 30th June
- 2. Activities that are done and recur every financial year are 48.3% (72 out of 149)
- 3. Activities that should have been started, have passed their completion dates, but are yet to be concluded are 40.9% (61 out of 149)
- 4. Activities that have passed their completion dates and are yet to be started are 2.7% (4 out of 149)
- 5. Based on this premise, the cumulative achievement of the strategic plan in the last 4 years is rated at 56.4%.

The main activities not done are under Institutional Capacity & Corporate Governance

All other activities are one course and all efforts are being made to finalize the ongoing ones by end of plan period-June 2018







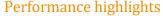










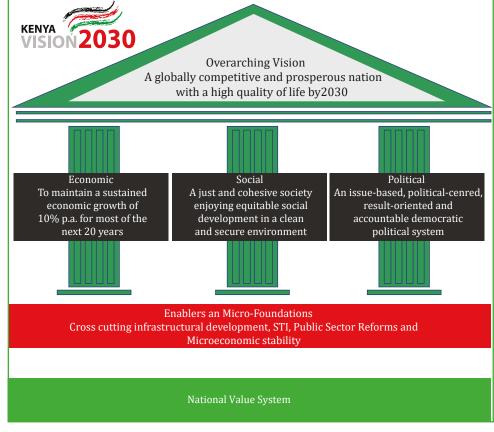


HELB Funding has grown year on year from GoK allocation from Kshs 700M in the financial year 1999/2000 to Kshs. 6.6B during the financial year 2016/2017 in addition to significant growth in terms of loan recoveries from Kshs 391.9M in the financial year 1999/2000 to Kshs. 4.06 Billion during the financial year 2016/2017. The government continues to be stretched in financing higher education with more than 67,750 students joining university in 2016/2017 up from about 57,000 the previous year and another 35,000 were placed in Technical Vocational and Entrepreneurship Training (TVET) institutions, putting pressure on the Board finances. The Board projects that over the next three years, the population of students seeking its help will nearly double from 19 per cent to 36 per cent by 2018. Effectively, the financing budget is projected to increase nearly threefold from Kshs 5.4 Billion in 2013 to Kshs19 Billion by 2018. It is important to note that adequate financing of higher education can only be achieved if meaningful

collaborations are established between all the major stake holders among them the government, through the Ministry of Education, Science and Technology, parents/guardians, students, employers and institutions of higher learning as well as other financiers of higher education. HELB therefore commits to playing a central leadership role in the provision of sophisticated hybrid funding models that ensure that access to educational opportunities is not hindered by economic circumstances.

The year under review saw an increase of 18% as HELB financed a total of 227,399 students at a cost of Kshs.10.1 Billion compared to 197,436 students financed in 2015/2016 at a cost of Kshs.8.03 Billion. 34,673 of total number of these students financed were assessed as being extremely needy, and in addition to the loan, they were awarded bursary totaling to Kshs.237 Million. The Board continues to focus on this segment from economically challenged background as a social intervention mechanism.











ANNUAL REPORT AND FINANCIAL STATEMENTS FOR THE YEAR ENDED 30 JUNE 2017 🏮





Following the adoption of the SDGs, some informed opinions and concerns are emerging that by 2030, i.e. the timeline for the achievement of the SDGs, the performance of African Countries could be as wanting as were reported for the Millennium Development Goals. Governments have a crucial responsibility for driving the implementation of the post-2015 SDGs' in their respective countries; but other stakeholders must also champion the agenda to ensure the realization of the development objectives. In particular, it observed that virtually all the SDG'S 169 targets require practical accomplishments that are heavily dependent on adequate availability and application of skilled technical manpower.

Any country that intends to make a breakthrough in industrialization and technological development must begin by ensuring that it has a critical mass of well qualified technologists and engineers. The broad engineering profession is typically considered to be comprised of five cadres of staff, namely; engineer, technologist, technician, crafts-people and artisan. For the effective execution of the engineering function within an economy, it is important that each of these cadres is represented in appropriate proportions. For most developed countries the ideal ratio for the four categories of professional is 1:2:4:16.1. For a typical developing country however, it is considered that the more realistic ratios would be 1:3:12:60

As an implementation agent of Government of Kenya, HELB has made specific initiatives as contributions towards facilitating the production of the requisite technical manpower for successful implementation of the post-2015 development agenda in the member countries. The Board continues to offer loans and bursaries to TVET college students to ensure that they become institutions of choice and for them to gain practical skills that will enhance their chances of gainful employment. To this end a total of 21,060 students from over 100 TVET institutions under the Ministry of Education, Science and Technology were financed to the tune of Kshs.615 Million for loans and Kshs.100 Million for bursaries compared to 2013/2014 where 6,236 students with loans amounting to Kshs.110.6 Million and bursary amounting to Kshs. 51.9 Million were funded.

TVET - Healthcare Workers







collaborations are established between all the major stake holders among them the government, through the Ministry of Education, Science and Technology, parents/guardians, students, employers and institutions of higher learning as well as other financiers of higher education. HELB therefore commits to playing a central leadership role in the provision of sophisticated hybrid funding models that ensure that access to educational opportunities is not hindered by economic circumstances.

The year under review saw an increase of 18% as HELB financed a total of 227,399 students at a cost of Kshs.10.1 Billion compared to 197,436 students financed in 2015/2016 at a cost of Kshs.8.03 Billion. 34,673 of total number of these students financed were assessed as being extremely needy, and in addition to the loan, they were awarded bursary totaling to Kshs.237 Million. The Board continues to focus on this segment from economically challenged background as a social intervention mechanism.

On a TVET sector specific, a supply shortage was identified in the Health care workers. In the last four years through seed funding from USAID and other partners, the Board commissioned the Afya Elimu loan product through a sophisticated funding mechanism structured around Public-Donor-Private Sector syndication. In conjunction with Intra health International (management arm of USAID) and Private Sector, HELB structured a revolving loan product to finance medical students at Kenya Medical Training Colleges and Faith Based health training institutions. This is aimed at addressing the urgent need of trained technical personnel to support the health sector.

In the year 2016/2017, 3,277 needy first time applicants, were awarded loans at a total cost of Kshs.285 Million financed jointly by Intra health, under FUNZO Kenya; HELB, Rattansi Education Trust, I &M Bank and Family Bank GroupFoundation. To date a total of 13,400 health care

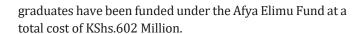












Skills Enhancement to Employed Human Resources

The continuing education loan programme that caters for salaried students in the undergraduate and post graduate recorded disbursement to 1,943 students at a total value of Kshs.219 Million. The Board is pursuing a Multi-pronged approach to share up this portfolio particularly with the coming on board the Government of Kenya Training Revolving Fund (Kshs. 162.5M) for Civil servants and also the Kenya Revenue Authority Staff Training Revolving Fund (Kshs. 20M) that HELB is now managing.

As part of a corporate social responsible organization, HELB awarded a total of 99 students' scholarships worth Kshs.28.3 Million with Sixty Five (65) beneficiaries from the Masters' program me and thirty four (34) from the PHD programme.

Funding HELB

The total budget for the year amounting to Kshs.11.6 Billion was financed from two major sources namely the Exchequer allocation - Kshs. 6.6 Billion and loan recoveries - Kshs4.0 Billion accounting for 60% and 37% respectively, while the balance of 3% was financed from other sources including interest from investment income, miscellaneous income and devolved funds mainly from the constituencies. Consequently with increase in student lending portfolio of Kshs 10.0 billion, the Balance Sheet grew from Kshs.50.9 Billion in 2015/2016 to Kshs.59.1 Billion by close of 2016/2017 representing a 16.1% growth.

Positioning Alternative Resource Mobilization as a key strategic driver

Despite the growth in HELB's performance witnessed over time, the increased demand for higher education and its corresponding funding has not been matched by availability of resources from the traditional source that is the national government. This funding gap has driven HELB to source for funds outside the National Treasury as well as seek partnerships that will ensure sustainability for the already available alternative sources of higher education financing outside of scholarships and bursary schemes. The Board in its five year corporate strategy then crafted a pillar on alternative resource mobilization to restructure the balance sheet and balance out the portfolios. This achievement entrenches the organization's posture as an able steward of managing public, devolved, institutional, donors and individual funds on a revolving basis given the experience and tenacity the Board has acquired over time. To this end the Board has received Kshs. 40M from County Education Revolving Kshs.27Million from Busia and Kshs.20 Million,

15.3 Million, 3.4 Million, 9 Million, 10.8 Million, 2.5 Million, 2.8 Million and 2 Million from Taita Taveta, Digital Divide Data, St Kizito VTI, Igembe North, Karachuonyo, Awendo, Tigania West and Tinderet Constituencies' Education Revolving Funds respectively.

Driving Loan Repayment Culture

In its strategic posture, HELB realized from the onset that disbursements should be matched by energized and effective loan collection strategies and tactics for effective mandate delivery. Despite a challenging economic environment, HELB relationship building continues to transcend employers and loan beneficiaries of its products to honor their obligations through timely loan repayment.

Our ethos are based around a culture of caring for future generations higher educational needs through a loan repayment principle

This is a major strategic focus within the strategic pillar which guarantees the future success and sustainability of the National Education Revolving Fund will be hinged on the ability and willingness of its loan recipients to repay their loans in order to effect the desired socio-economic dividend. The Board is building a strong emotional culture of Loanees caring for future generations through the establishment and consolidation of a consistent, reliable and dedicated loan repayment culture. To this end, the Board recorded another stellar performance on loan recovery from past beneficiaries growing at annual average of 5% year on year since 2010/2011. During the year under review a total of Kshs.4.06 Billion was recovered compared to Kshs.3.90 Billion recovered in the previous year being an increase of 4%.

Achieving a First Class Customer Experience

The foundation of our strategic plan is based on working towards provision of a memorable and delightful experience for all our customers. The Board is keen to drive strategic focused activities as a road map to achieving the noble goal of transforming the lives of Kenyans.

Investing in Technology

We live in a digital space. The Board has implemented an integrated Enterprise Resource Planning (ERP) system so as to improve ease of doing business, expand our service outreach by investing in technology infrastructure as well as enable Self Service compliance certificate processing for corporates (SAGAs).













Increasing Customer Touch points

In order to bring the convenience of HELB services closer to our customers spread across the country, through the Ministry of Devolution and Planning's Huduma centers across the country, HELB is represented offering comprehensive services in 25 Huduma Centres based on justifiable traffic.

In addition to the Customer Experience Centre on the Ground Floor at Anniversary Towers, the Board has a Student Service Centre on Mezzanine One [M1] at Anniversary Towers complete with Electronic Queue Management in order to serve students better thereby reducing lift traffic whilst decongesting customer access on 18th Floor.

Following our customers into digital space

Consistent communication and engagement with our stake holders remains a fundamental aspect that ensures feedback for service delivery improvement. The Board has therefore conceptualized a comprehensive digital media strategy with regards to our presence on social media platforms such as Twitter, Facebook, Linked in and Web chat. The Board has also partnered with Maisha Edu to introduce a financial literacy awareness program for loan applicants with the aim of imparting knowledge in the management of personal finance and making informed decisions especially with regard to student loans.



The kCB HELB student smartcard.

Access funds the smart way.

Enhancing Electronic Disbursements

The Board is deliberately pursuing efficiency in funds disbursement that also creates a higher financial discipline among our key customers. The Board in collaboration with various banks commenced implementation of student smart card. The card introduces sophisticated applications and utilization of funds and also acts as a University identification card. The card has 3 e-wallets, the tuition wallet will be swiped at the university cashier's POS while the upkeep wallet can be used at the student cafeteria, supermarket, cashed at the ATM and includes the possibility of transferring to other payment channels like M-PESA. This in turn translates to more efficient disbursement system and accountability. Over ten universities have implemented the Smart Card system.

Sound Corporate Governance

In 2015, the government launched the Mwongozo Code of Conduct for State Corporation Boards. HELB remains committed to the Mwongozo Code of Conduct through excellent participation on Strategy, policy direction and general matters reserved for the Board of Directors. Additionally, HELB aims at improving the welfare of human capital through Balance Score card based performance evaluation as well as building resilient structures with appropriate staffing to support new business lines in the future.

Appreciation

In conclusion, I wish to take this opportunity to thank all the employees for their dedication as well as show appreciation to the Board of Directors and all our stakeholders who supported us throughout the year. It is













my sincere hope that we continue working together to achieve the shared purpose of empowering the dreams of Kenyans through financing higher education. HELB therefore plays a very important role in ensuring that the funds available from all these stakeholders are allocated to the most deserving cases as we seek to establish a sustainable National Revolving Fund for financing higher education now and in the future.

Charles Ringera Chief Executive Officer



G.K. Chesterton













VI. CORPORATE GOVERNANCE STATEMENT

At HELB, the Board of Directors and Senior Management are committed to the highest standards of Corporate Governance and business ethics. We consider this to be critical to business integrity and to maintaining stakeholders trust. We foster a culture that values and rewards the highest ethical standards and personal and corporate integrity. HELB expects its directors, employees and suppliers to act with honesty, integrity and fairness. Recognising that good corporate governance is key to the enhancement of our business performance, the Board of Directors seeks to discharge its duties and responsibilities in the best interest of the organisation, its shareholders, stakeholders and the wider community. Our corporate values are entrenched in our strategic and business objectives and are focused on transformation and accelerating growth for the benefit of all stakeholders.

Ultimately, the Board determines strategic objectives, values, key policies and procedures in accordance with the law and best practice.

1. Ownership

The Higher Education Loans Board (HELB) was established in July 1995 by an Act of Parliament 'Higher Education Loans Board Act' Cap 213A. It is headed by the Chief Executive Officer and Board Secretary who is responsible for implementation of the Board policy decisions and the day to day operation of the organization.

2. Constitution, Appointment and Retirement Board of Directors

Boards of Directors are appointed by the Cabinet Secretary for Education except the Chairman who is appointed by the President. The membership of the board of directors is as follows:

- Chairman; a.
- Principal Secretary, Ministry of Education Science b. and Technology;
- Principal Secretary, The National Treasury; c.
- A Vice Chancellor of one public university to represent all the other public universities;
- A Vice Chancellor of one private university to e. represent all the other private universities;
- The Chairman, Kenya Bankers Association;
- The Chief Executive Officer, Federation of Kenya Employers;
- The Chief Executive Officer, Commission for University Education.
- Two Independent Members from the Public;
- The Chief Executive Officer, who is the Secretary j. to the Board;

Board of Directors in 2016/2017

Name	Role in Board	Date of Appointment	Date of Retirement
Mr. David N. Wachira	Chairman Board of Directors	09/05/2016	09/05/2018
Mrs. Jacqueline Mugo		15/02/2016	15/02/2021
Dr. Timothy Wachira	Chairman, Loans Disbursement & Recovery Committee	15/02/2016	15/02/2021
Prof. David Some		15/02/2016	01/04/2017
Mr. Habil Olaka	Chairman, Audit, Risk Management & Compliance Committee	15/02/2016	15/02/2021
Prof. Richard Mibey		15/02/2016	20/11/2016
Ezra Magati		15/04/2016	15/04/2021
George Gichuru		15/02/2016	15/02/2021
Charles Maranga	Chairman, Finance, Staff & General Committee	15/02/2016	15/02/2021
Grace Kemei		15/02/2016	09/01/2017
Mr. Charles M. Ringera	Chief Executive Officer HELB		













3. Responsibility of Board of Directors

The Board is responsible for overall conduct of HELB's business and has the powers, authority and duties vested in it by and pursuant to the Higher Education Loans Board Act and other relevant Laws of Kenya. It provides strategic direction with focus on consistent business performance in an atmosphere of transparency and accountability whilst also reviewing and monitoring proper corporate governance. Without prejudice to the general responsibilities, the Board is ultimately responsible for providing policy guideline specifically on;

- The Mission and Vision of the Board; a.
- Promoting the aims and objectives of the Board;
- Setting strategic directions for the Board; c.
- Performance management of the CEO; d.
- e. Oversight of management;
- f. Setting and monitoring broad budget and planning framework, ensuring that the Board's finances are sound and taking major financial decisions:
- Setting and critically monitoring Board policy and risk management;
- Fund raising and resource mobilization.

4. Remuneration of Board of Directors

The Board Directors, other than the Chief Executive Officer do not receive a salary. They are however paid attendance allowance for every meeting attended at the rate of Kshs. 20,000 per meeting. In addition to the attendance allowance, the Chairman of the Board receives monthly honoraria of Kshs. 80,000 per month.

5. Board of Directors Committees & Meetings

It is the responsibility of the Chairman and the Board Secretary to originate the annual programme and agenda for the meetings. The CEO is the Secretary to the Board but the Higher Education Loans Board Act grants authority for delegation. Mwongozo Code of Governance for State Corporations has provided guidance to the effect that there is need to separate the role of the Board Secretary from that of the CEO.

The meetings of the Board are held at least once every quarter in a calendar year. The meetings are structured to allow open discussions. All agenda items have comprehensive briefing papers which are circulated seven days before the meeting. This assists the Directors to maintain full and effective control over strategic, financial, operational, compliance and governance matters. In addition to the Board meetings, there are a number of other meetings that are held to address specific matters as and when

need arises. In order to facilitate the smooth running of its affairs, the Board of Directors has established committees.

6. Committees of the Board

In order to facilitate the smooth running of its affairs the Board of Directors has established committees with a membership and terms of reference it deems fit. The following committees were in place during the year

- Finance Staff and General Purposes committee;
- Loans disbursement and recovery committee; b.
- Audit, Risk Management and Compliance committee

The Committees are provided with all necessary resources to enable them to undertake their duties in an effective manner.

7. Separation of role of Chairman from Chief Executive

The Chairman is responsible for managing the Board and providing strategic leadership to the organization. The Chief Executive is responsible to the Board for strategically overseeing and managing the business within instructions as guided by the Board.

8. Conflict of Interest

The Directors are under a fiduciary duty to act honestly and in the best interest of the organization. Accordingly, directors ought to refrain from discussing or voting on a matter of real, perceived or potential conflict of interest.

9. Board Evaluation

In pursuit of promoting Board effectiveness, the Board undertook self-evaluation facilitated by Corporations Advisory Committee (SCAC.) The recommendations from the evaluation are being considered with a view to implementing them to enhance Board effectiveness.

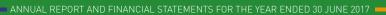












10. Board And Committees Meetings Attendance 2016/2017

Loans Disbursement and Recovery Committee

Members	13 th Jul 2016	28th Oct 2016	9 th Jan 2017	10 th Apr 2017	13 th Jun 2017
Dr. Timothy Wachira					
Mrs. Jacqueline Mugo		A			A
Prof. Richard Mibey	A	A	**	**	**
Mr. Ezra Magati			$\sqrt{}$	A	
Mr. Gichuru Kihara	**				
Mr. Charles Ringera (CEO)					

Finance, Staff & General Purpose Committee

Members	12 th Jul 2016	28th Oct 2016	10 th Jan 2017	11 th Apr 2017	19 th Jun 2017
Mr. Charles Maranga					
Mrs. Jacqueline Mugo		A	$\sqrt{}$		
Mr. Ezra Magati	$\sqrt{}$				
Grace Kemei		A	**	**	**
Prof. Walter Oyawa	**	**	**		A
Mr. Charles Ringera (CEO)					

Audit, Risk Management and Compliance Committee

Members	13 th Jul 2016	29 th Sep 2016	7 th Nov 2017	11 th Jan 2017	12 th Apr 2017	9 th Jun 2017
Mr. Habil Olaka						
Mrs. Grace Kemei			A	**	**	**
Dr. Timothy Wachira	A					
Prof. David Some	A	A	A		**	**
Mr. Gichuru Kihara	A				A	$\sqrt{}$
Prof. Walter Oyawa	**	**	**	**	$\sqrt{}$	
Mr. Charles Ringera (CEO)						$\sqrt{}$

Full-Board Meetings Attendance

Members	14 th Jul 2016	15 th Nov 2016	5 th Dec 2017	12 th Jan 2017	13 th Apr 2017	22 nd Jun 2017
Mr. David N. Wachira, Chairman						
Mrs. Jacqueline Mugo		A	A	A		$\sqrt{}$
Dr. Timothy Wachira						$\sqrt{}$
Prof. David Some	A				**	**
Prof. Richard Mibey	A	A	**	**	**	**
Mr. Ezra Magati						$\sqrt{}$
Prof. Walter Oyawa	**	**	**	**		
Mr. George Kihara	A	A		A		A
Mrs. Grace Kemei			A	**	**	**
Mr. Charles Maranga						
Mr. Habil Olaka						A
Mr. Charles Ringera, CEO HELB						

A – Apology

** - No Obligation to attend

















Members of the management team are appointed by the Board of Directors. The membership consists of the Chief Executive Officer and other members as per the Board's establishment. In the year 2017 the management team was as disclosed on page (xiv).

14. Risk Management

The Board of Directors is responsible for risk management. The Board conducts risk assessment on regular basis which informs the internal audit plan. The identification and management of risk is a continuous process linked to the achievement of the Board's objectives. Risk based audits are carried out by the internal audit departments and reports on internal control and risk forwarded to the Board of directors through the Audit, Risk Management and Compliance Committee.

15. Conduct of Business and Performance Reporting

Business is conducted in accordance with a carefully formulated strategy, annual business plans and approved budget that is aligned to clear objectives. Performance against the objectives is reviewed on a quarterly basis and reports filed with the respective authorities.

16. Compliance with Laws

As at the time of this statement, the Board is satisfied that to the best of its knowledge, the organization has complied with all applicable laws and that business was conducted in accordance with the law, no director or employee acted or committed any indictable offence under the Anti-Corruption laws nor has any director or employee been involved or been used as conduit for money laundering or any other activity incompatible with the relevant laws.



An investment in knowledge pays the best interest

Benjamin Franklin















VII. MANAGEMENT DISCUSSION AND ANALYSIS

SECTION A

The Board's operational and financial performance

HELB MANDATE AND STRATEGIC PLAN

HELB is mandated to give and recover loans to students pursuing higher education. The Board has a strategic plan 2013-2018 that contains four major strategic objectives that the board strives to achieve to live its vision and mission. These objectives are;

- Financial sustainability
- Customer Excellence and centricity organization
- Business processes re-engineering
- Institutional capacity building and Good governance.

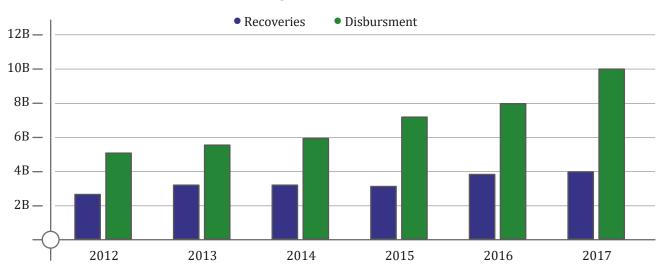
OPERATIONAL AND FINANCIAL PERFORMANCE OF THE ORGANISATION

As at the period ended 30 June 2017 in the Financial year 2016/2017, HELB awarded loans and bursaries amounting to Kshs. 10.1 Billion to students and recovered a total of Kshs. 4.06 Billion from loanees. HELB also received funds from the exchequer totaling Kshs. 6.64 Billion.

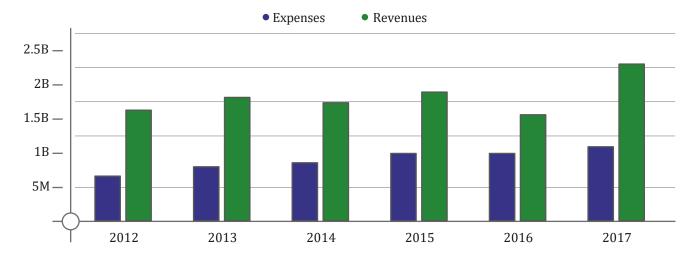
Disbursements to students and recoveries from past loanees have tremendously increased over the last five years as shown in the graph below.

Lending Sustainably

Loan Disbursements and Recoveries for the period 2013 to 2017



Billion, thus achieving an accounting surplus of Kshs. 1.1 Billion.











(









Entity's compliance with statutory requirements

There is no non-compliance issue raised by the auditor. All statutory requirements have been complied with.

SECTION C

Key projects and investment decisions the entity is planning/implementing

HELB is currently implementing an Enterprise Resource Planning system which will lead to increased efficiency in service delivery to our customers.

SECTION D

Major risks facing the entity

The Board is exposed to a variety of financial risks including credit risks and financial risks. Credit risk is primarily attributable to default on loans repayment. Measures to mitigate the credit risk have been put in place as per the strategic plan 2013-2018. The performing loans stands at 69%.

HELB is also exposed to operational risk which can be caused by processes or people failure.

SECTION E

Material arrears in statutory/financial obligations

The Board has no outstanding arrears and will continue planning its activities in a prudent manner to avoid this scenario.

SECTION F

The entity's financial probity and serious governance issues

The Board has no reported financial improbity reported by either the internal or external auditor. The governance structures put in place continue to be enhanced to ensure any area that may be prone to exposure is addressed promptly.















Introduction

The Higher Education Loans Board (HELB) was established by an Act of Parliament CAP 213A in 1995 to disburse loans to needy Kenyan students pursuing university education and thereafter recover the loans after completion of their studies. The aim is to create a revolving fund from which future generations can borrow to pursue higher education hence creating sustainability. The Board also participates in Corporate Social Responsibility (CSR) activities so as to integrate our core business values and operations within the communities we operate in.

Aligning to Vision 2030

Following the adoption of the SDGs, some informed opinions and concerns are emerging that by 2030, i.e. the timeline for the achievement of the SDGs, the performance of African Countries could be as wanting as were reported for the Millennium Development Goals. Governments have a crucial responsibility for driving the implementation of the post-2015 SDGs' in their respective countries; but other stakeholders must also champion the agenda to ensure the realization of the development objectives. In particular, it observed that virtually all the SDG'S 169 targets require practical accomplishments that are heavily dependent on adequate availability and application of skilled technical manpower.

Any country that intends to make a breakthrough in industrialization and technological development must begin by ensuring that it has a critical mass of well qualified technologists and engineers. The broad engineering profession is typically considered to be comprised of five cadres of staff, namely; engineer, technologist, technician, crafts-people and artisan. For the effective execution of the engineering function within an economy, it is important that each of these cadres is represented in appropriate proportions. For most developed countries the ideal ratio for the four categories of professional is 1:2:4:16.1. For a typical developing country however, it is considered that the more realistic ratios would be 1:3:12:60.

As an implementation agent of Government of Kenya, HELB has made specific initiatives as contributions towards facilitating the production of the requisite technical manpower for successful implementation of the

post-2015 development agenda in the member countries. The Board continues to offer loans and bursaries to TVET college students to ensure that they become institutions of choice and for them to gain practical skills that will enhance their chances of gainful employment. To this end a total of 21,060 students from over 100 TVET institutions under the Ministry of Education, Science and Technology were financed to the tune of Kshs.615 Million for loans and Kshs.100 Million for bursaries compared to 2013/2014 where 6,236 students with loans amounting to Kshs.110.6 Million and bursary amounting to Kshs. 51.9 Million were

TVET - Healthcare Workers

On a TVET sector specific, a supply shortage was identified in the Health care workers. In the last three years through seed funding from USAID and other partners, the Board commissioned the Afya Elimu loan product through a sophisticated funding mechanism structured around Public-Donor-Private Sector syndication. In conjunction with Intra health International (management arm of USAID) and Private Sector, HELB structured a revolving loan product to finance medical students at Kenya Medical Training Colleges and Faith Based health training institutions. This is aimed at addressing the urgent need of trained technical personnel to support the health sector.

In the year 2016/2017, 3277 needy first time applicants, were awarded loans at a total cost of Kshs.185 Million financed jointly by Intra health, under FUNZO Kenya; HELB, Rattansi Education Trust, I &M Bank and Family Bank Group Foundation. To date a total of 13,400 health care graduates have been funded under the Afya Elimu Fund at a total cost of KShs. 602 Million.

Skills Enhancement to Employed Human Resources

The continuing education loan program that caters for salaried students in the undergraduate and post graduate recorded disbursement to 1,943 students at a total value of Kshs.219 Million in 2016/2017. The Board is pursuing a Multi-pronged approach to shore up this portfolio particularly with the coming on board the Government of Kenya Training Revolving Fund (Kshs. 162.5M) for Civil servants and also the Kenya Revenue Authority Staff Training Revolving Fund (Kshs. 20M) that HELB is now managing.

As part of a corporate social responsible organization, HELB awarded a total of 99 students' scholarships worth Kshs.28.3 Million with Sixty Five (65) beneficiaries from the Masters' program and thirty four (34) from the PHD program.













The Main Areas of CSR focus areas are:

1. Education

Under the UN Sustainable Development Goals [SDGs], SDG number 4 introduces fundamental view of higher education learning that governments must undertake to ensure inclusive and equitable quality lifelong learning opportunities for all. On behalf of the Government of Kenya, HELB is well equipped to help Government achieve this goal by 2030. In addition to financing higher education, HELB supports the achievement of education for children in the areas where we operate. This may include helping to equip and rehabilitate educational institutions as well as any other activity deemed to support financing of higher education, managed funds or potential partners to come on boards.

2. Environmental Management

Under the UN Sustainable Development Goals, SDG number 15 addresses the need to sustainably manage

forests, combat desertification, halt & reverse land degradation and halt biodiversity loss. HELB will support efforts towards environmental stability, by engaging in conservation activities agreed upon from time to time as well as any other activity deemed to support financing of higher education, managed funds or potential partners to come on boards.

3. Charity Work

In the spirit of participating in the communities we work and live in, HELB will also consider undertaking charity activities that include visiting children's homes, visiting the terminally sick and donating products that may be deemed needed at the time of the visit as well as sponsoring and participating in any other activity deemed to support financing of higher education, managed funds or potential partners to come on boards.

In the table below are the CSR activities the Board conducted in the 2016/2017 Financial Year.

No	CSR Activity	Pillar	Venue	Date	News Flash
1.	Stanchart Marathon	Charity Work - Health	Nyayo Stadium, Nairobi	Sunday 30th Oct, 2016	
	Kenya				



No	CSR Activity	Pillar	Venue	Date	News Flash
2.	Kabete Approved School: Juvenile Detention Centre	Education	Lower Kabete, Nairobi	Friday 25 th Nov, 2016	









ANNUAL REPORT AND FINANCIAL STATEMENTS FOR THE YEAR ENDED 30 JUNE 2017

•



•





No	CSR Activity	Pillar	Venue	Date	News Flash
3.	Don Bosco Boys -	Education	Karen, Nairobi	Friday 5 th May 2017	
	Kuwinda				



No	CSR Activity	Pillar	Venue	Date	News Flash
3.	Mater Heart Run	Charity Work - Health	Nyayo Stadium, Nairobi	Saturday 20 th May 2017	

















(



IX. REPORT OF THE DIRECTORS

The Directors submit their report together with the audited financial statements for the year ended June 30, 2017 which show the state of the Board's affairs.

Principal activities

The principal activities of the Board are and continue to be financing higher education by providing affordable loans and bursaries and scholarships to Kenyans in institution of higher learning recognised by Commission for University Education (CUE) and Directorate of Technical Education, Ministry of Science and Technology. The Board also recovers matured loans from past loanees.

The surplus for the year of Kshs. 1.1 Billion (2016: Kshs. 559 Million) has been added to accumulated surplus.

Directors

The members of the Board of Directors who served during the year are shown on page (xxx). During the year three directors resigned/retired and replacements are yet to be effected.

Auditors

The Auditor General is responsible for the statutory audit of the Board in accordance with the Article 229 of the Constitution of Kenya and the public audit Act 2015 the for the year ended June 30th, 2017. By Order of the Board,

CHARLES M. RINGERA CHIEF EXECUTIVE OFFICER HIGHER EDUCATION LOANS BOARD **NAIROBI**

DATE: 27th September, 2017













X. STATEMENT OF DIRECTORS' RESPONSIBILITIES

Section 81 of the Public Finance Management Act, 2012, section 14 of the state corporation's Act and section 13 of HELB Act, require the Directors to prepare financial statements in respect of that Board, which give a true and fair view of the state of affairs of the Board's at the end of the financial year and the operating results of the Board for that year. The Directors are also required to ensure that the Board keeps proper accounting records which disclose with reasonable accuracy the financial position of the Board. The Directors are also responsible for safeguarding the assets of the Board.

The Directors are responsible for the preparation and presentation of the Board's financial statements, which give a true and fair view of the state of affairs of the Board for and as at the end of the financial year ended on June 30, 2017. This responsibility includes: (i) maintaining adequate financial management arrangements and ensuring that these continue to be effective throughout the reporting period; (ii) maintaining proper accounting records, which disclose with reasonable accuracy at any time the financial position of the Board; (iii) designing, implementing and maintaining internal controls relevant to the preparation and fair presentation of the financial statements, and ensuring that they are free from material misstatements, whether due to error or fraud; (iv) safeguarding the assets of the Board; (v) selecting and applying appropriate accounting policies; and (vi) making accounting estimates that are reasonable in the circumstances.

The Directors accept responsibility for the Board's financial statements, which have been prepared using appropriate accounting policies supported by reasonable and prudent judgments and estimates, in conformity with International Public Sector Accounting Standards (IPSAS), and in the manner required by the PFM Act and the State Corporations Act. The Directors are of the opinion that the Board's financial statements give a true and fair view of the state of Board's transactions during the financial year ended June 30th, 2017, and of the Board's financial position as at that date. The Directors further confirm the completeness of the accounting records maintained for the Board, which have been relied upon in the preparation of the Board's financial statements as well as the adequacy of the systems of internal financial control.

Nothing has come to the attention of the Directors to indicate that the Board will not remain a going concern for at least the next twelve months from the date of this statement.

Approval of the financial statements

The Board's financial statements were approved by the Board on 27th September, 2017 and signed on its behalf by:

D. NDEGWA WACHIRA CHAIRMAN

CHARLES M. RINGERA **BOARD SECRETARY/CEO**















 \bigcirc



REPUBLIC OF KENYA

Telephone: +254-20-342330 Fax: +254-20-311482 E-mail: eeg@oagkenya.go.ke



P.O. Box 30084-00100 NAIROBI

OFFICE OF THE AUDITOR-GENERAL

REPORT OF THE AUDITOR-GENERAL ON HIGHER EDUCATION LOANS BOARD FOR THE YEAR ENDED 30 JUNE 2017

REPORT ON THE FINANCIAL STATEMENTS

Qualified Opinion

I have audited the accompanying financial statements of Higher Education Loans Board set out on pages 1 to 32, which comprise the statement of financial position as at 30 June 2017, and the statement of financial performance, statement of changes in net assets, statement of cash flows and statement of comparative budget and actual amounts for the year then ended, and a summary of significant accounting policies and other explanatory information in accordance with the provisions of Article 229 of the Constitution of Kenya and Section 35 of the Public Audit Act, 2015. I have obtained all the information and explanations which, to the best of my knowledge and belief, were necessary for the purpose of the audit.

In my opinion, except for the effect of the matters described in the Basis for Qualified Opinion section of my report, the financial statements present fairly, in all material respects, the financial position of Higher Education Loans Board as at 30 June 2017, and of its financial performance and its cash flows for the year then ended, in accordance with International Public Sector Standards (Accrual Basis), and comply with the Higher Education Loans Board Act, Cap. 213 of the Laws of Kenya.

In addition, as required by Article 229(6) of the Constitution, except for the matters described in the Basis for Qualified Opinion and Emphasis of Matter sections of my report, based on the procedures performed, I confirm that, nothing has come to my attention to cause me to believe that public money has not been applied lawfully and in an effective way.

Basis for Qualified Opinion

Land

As previously reported, the property, plant and equipment balance of Kshs.838,860,069 as at 30 June 2017, includes a parcel of land LR No. 209/13515 measuring 0.6 hectares situated at Upper Hill area, Nairobi, recorded at a cost of Kshs.44,588,742. Although the ownership documents indicate that the parcel of Land belongs to the Board, a discrepancy exists between the deed plan at the then Ministry of Land Housing and Urban Development and the actual position on the ground which shows that the Board's perimeter wall on one side was put up in a straight line while

Report of the Auditor-General on the Financial Statements of Higher Education Loans Board for the year ended 30 June 2011













the deed plan has a curve on that particular side. Further, the Kenya Railways Corporation claims that the plot was illegally exercised from the Corporation's Land, by the then Commissioner of Lands. Although the management has explained that the matter has since been taken up by the parent Ministry, and a case is pending before a court of law, no resolution or outcome had been attained as at the date of this report.

Consequently, it has not been possible to confirm the accuracy of the property, plant and equipment balance of Kshs.838,860,069 or ownership of Land LR No.209/13515 recorded at a cost of Kshs.44,588,742 as at 30 June 2017.

Cash and Bank Balance

ANNUAL REPORT AND FINANCIAL STATEMENTS FOR THE YEAR ENDED 30 JUNE 2017

As disclosed in note 17 to the financial statements, the cash and bank balances amounting to Kshs.1,003,793,930 include balance of Kshs.303,960,075 held in a financial institution placed under receivership in April 2016 and later taken over by another financial institution. Further Note 18 to the financial statements indicates that short term investments totalling Kshs.100,000,000 were also held in the same financial institution. As a result the Board could not access its own funds totalling Kshs.403,960,075 as at the date of this report.

In the circumstances, it has not been possible to ascertain the extent of impairment of the cash bank balance of Kshs.405,960,075 and to confirm that the cash and bank balances amounting to Kshs.1,003,793,930 and short term investment balance of Kshs.2,487,897,641 are fairly stated as at 30 June 2017.

The audit was conducted in accordance with International Standards of Supreme Audit Institutions (ISSAIs). I am independent of Higher Education Loans Board in accordance with ISSAI 30 on Code of Ethics. I have fulfilled other ethical responsibilities in accordance with the ISSAI and in accordance with other ethical requirements applicable to performing audits of financial statements in Kenya. I believe that the audit evidence I have obtained is sufficient and appropriate to provide a basis for my qualified opinion.

Emphasis of Matter

Matured Loans to Students

The statement of financial position as at 30 June 2017 reflects matured students loans balance of Kshs.24,178,564,333 which is net of matured loans balance of Kshs.25,451,120,350 and provision for bad and doubtful debts of Kshs.1,272,556,018. The balance of Kshs.24,176,564,333 includes loans totalling Kshs.8,274,381,332 which represents matured students loans which have been outstanding over the stipulated period of 10 years. These matters were addressed in the context of the audit of the financial statements as a whole, and in forming my opinion thereon, and do not provide a separate on these matters.

Key Audit Matters

Key audit matters are those matters that, in my professional judgment, are of most significance in the audit of the financial statements. Except the matters described in

Report of the Auditor-General on the Financial Statements of Higher Education Loans Board for the year ended 30 June 2017















the Basis for Qualified Opinion and Emphasis of Matter sections of my report, there were no Key Audit Matters to report in the year under review

Responsibilities of Management and Those Charged with Governance for the Financial Statements

Management is responsible for the preparation and fair presentation of these financial statements in accordance with International Public Sector Accounting Standards (Accrual Basis) and for such internal control as management determines is necessary to enable the preparation of financial statements that are free from material misstatement, whether due to fraud or error.

In preparing the financial statements, management is responsible for assessing the Board's ability to continue to sustain services, disclosing, as applicable, matters related to sustainability of services and using the going concern basis of accounting unless the management either intends to liquidate the Board or to cease operations, or have no realistic alternative but to do so.

Management is also responsible for the submission of the financial statements to the Auditor-General in accordance with the provisions of Section 47 of the Public Audit Act, 2015.

Those charged with governance are responsible for overseeing the Board's financial reporting process.

Auditor-General's Responsibilities for the Audit of the Financial Statements

The audit objectives are to obtain reasonable assurance about whether the financial statements as a whole are free from material misstatement, whether due to fraud or error, and to issue an auditor's report that includes my opinion in accordance with the provisions of Section 48 of the Public Audit Act, 2015 and submit the audit report in compliance with Article 229(7) of the Constitution of Kenya. Reasonable assurance is a high level of assurance, but is not a guarantee that an audit conducted in accordance with ISSAIs will always detect a material misstatement when it exists. Misstatements can arise from fraud or error and are considered material if, individually or in the aggregate, they could reasonably be expected to influence the economic decisions of users taken on the basis of these financial statements.

As part of an audit conducted in accordance with ISSAIs, I exercise professional judgement and maintain professional skepticism throughout the audit. I also:

 Identify and assess the risks of material misstatement of the financial statements, whether due to fraud or error, design and perform audit procedures responsive to those risks, and obtain audit evidence that is sufficient and appropriate to provide a basis for my opinion. The risk of not detecting a material misstatement resulting from fraud is higher than for one resulting from error, as fraud may involve collusion, forgery, intentional omissions, misrepresentations, or the override of internal control.

Report of the Auditor-General on the Financial Statements of Higher Education Loans Board for the year ended 30 June 2017











- Obtain an understanding of internal control relevant to the audit in order to design audit procedures that are appropriate in the circumstances and for the purpose of giving an assurance on the effectiveness of the Board's internal control.
- Evaluate the appropriateness of accounting policies used and the reasonableness of accounting estimates and related disclosures made by the management.
- Conclude on the appropriateness of the management's use of the going concern basis of accounting and based on the audit evidence obtained, whether a material uncertainty exists related to events or conditions that may cast significant doubt on the Board's ability to continue to sustain its services If I conclude that a material uncertainty exists, I am required to draw attention in the auditor's report to the related disclosures in the financial statements or, if such disclosures are inadequate, to modify my opinion. My conclusions are based on the audit evidence obtained up to the date of my audit report. However, future events or conditions may cause the Board to cease to continue to sustain its services.
- Evaluate the overall presentation, structure and content of the financial statements, including the disclosures, and whether the financial statements represent the underlying transactions and events in a manner that achieves fair presentation.
- Obtain sufficient appropriate audit evidence regarding the financial information and business activities of the Board to express an opinion on the financial statements.
- Perform such other procedures as I consider necessary in the circumstances.

I communicate with the management regarding, among other matters, the planned scope and timing of the audit and significant audit findings, including any significant deficiencies in internal control that are identified during the audit.

I also provide management with a statement that I have complied with relevant ethical requirements regarding independence, and to communicate with them all relationships and other matters that may reasonably be thought to bear on my independence, and where applicable, related safeguards.

KM Outo

FCPA Edward R. O. Ouko, CBS AUDITOR-GENERAL

Nairobi

19 April 2018

Report of the Auditor-General on the Financial Statements of Higher Education Loans Board for the year ended 30 June 2017







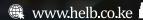






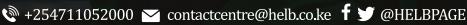
#TwendeTulipe HELB!

Nimesoma. Sasa Nalipa! I pay my HELB loan via M-Pesa paybill number 200800. My ID number is the account number. Help Educate tomorrow. Start paying today.



www.helb.co.ke
 Anniversary Towers University Way USSD *642#



















STATEMENT OF FINANCIAL PERFORMANCE FOR THE YEAR ENDED 30 JUNE 2017 XI.

PARTICULARS	NOTES		AS AT 30 JUNE 2017			AS AT 30 JUNE 2016		
		OPERATIONS	STUDENT FINANCING	TOTAL	OPERATIONS	STUDENT FINANCING	TOTAL	CHANGE
		KSHS	KSHS	KSHS	KSHS	KSHS	KSHS	%
INCOME								
Grants								
Income from Non -Exchange transactions-GOK Grants	9	228,055,500	237,000,000	465,055,500	183,055,500	192,000,000	375,055,500	24.00%
Income from Exchange transactions	7	1,747,767,995		1,747,767,995	1,187,706,324		1,187,706,324	47.15%
TOTAL INCOME		1,975,823,495	237,000,000	2,212,823,495	1,370,761,824	192,000,000	1,562,761,824	41.60%
LESS: EXPENSES								
Bursaries to Students	8		237,000,000	237,000,000		192,000,000	192,000,000	23.44%
Postgraduate Scholarships	6	28,300,000		28,300,000	24,100,000		24,100,000	17.43%
Employee Costs	10	385,412,172		385,412,172	352,051,995		352,051,995	9.48%
Operating Expenses	11	282,637,319		282,637,319	231,407,682		231,407,682	22.14%
Board Members Expenses	12	8,305,066		8,305,066	8,802,087		8,802,087	-5.65%
Bank Charges & Commissions	13	21,080,467		21,080,467	17,139,319		17,139,319	22.99%
Debt Collection Fees	14	53,521,405		53,521,405	45,490,594		45,490,594	17.65%
Provision for Bad & Doubtful Debts	15	0		0	87,939,291		87,939,291	-100.00%
Audit Fees	16	1,160,000		1,160,000	1,160,000		1,160,000	0.00%
Depreciation provision for the year	2	44,914,361		44,914,361	30,094,453		30,094,453	49.24%
Amortisation provision for the year	3	43,481,804		43,481,804	7,179,959		7,179,959	205.60%
Asset Revaluation Loss	2				6,069,955		6,069,955	0.00%
TOTAL EXPENSES		868,812,594	237,000,000	1,105,812,594	811,435,335	192,000,000	1,003,435,335	10.20%
ACCOUNTING SURPLUS		1,107,010,900	0	1,107,010,900	559,326,490	0	559,326,490	97.92%

The notes on page 6 to 26 are an integral part to the financial statements.







(



XII. STATEMENT OF FINANCIAL POSITION AS AT 30 JUNE 2017

		A.C. A.T.	A.C. A.T.
		AS AT	AS AT
	NOTEC	JUNE 30 2017	JUNE 30 2016
CUDDENT ACCETC	NOTES	KSHS.	KSHS.
CURRENT ASSETS	4.5	4 000 500 000	200 240 420
CASH AND BANK BALANCES	17	1,003,793,930	390,349,428
SHORT TERM INVESTMENTS	18	2,487,897,641	2,109,056,481
ACCOUNTS RECEIVABLES & PREPAYMENTS	19	46,777,075	18,675,583
INVENTORIES	20	3,091,175	3,463,058
PROJECT IN PROGRESS	5	0	109,583,433
		3,541,559,820	2,631,127,983
NON CURRENT ASSETS			
STAFF LOANS	21	169,410,386	166,592,095
MATURED STUDENT LOANS	22	24,178,564,333	26,449,800,171
UNMATURED STUDENTS LOANS	23	30,340,842,233	20,837,728,235
INTANGIBLE ASSETS	3	78,685,755	6,915,888
PROPERTY, PLANT & EQUIPMENT	2	838,860,069	809,614,174
		55,606,362,775	48,270,650,563
TOTAL ASSETS		59,147,922,595	50,901,778,547
FUNDS AND LIABILITIES			
CURRENT LIABILITIES			
LOANS, BURSARIES & SCHOLARSHIPS PAYABLE	24	1,739,377,029	898,099,233
ACCOUNTS PAYABLE & ACCRUALS	25	51,564,396	111,074,383
BANK OVERDRAFT	26	721,274	185,640
OVERPAID LOANS	27	505,895,636	507,964,679
TOTAL CURRENT LIABILITIES		2,297,558,335	1,517,323,935
REVOLVING FUNDS			
G.O.K. GRANTS	28	42,940,306,549	37,062,480,224
FUNDING PARTNERSHIPS	30	1,882,344,720	1,401,272,296
ACCUMULATED FUND	34	11,317,452,112	10,210,441,212
REVALUATION RESERVE	36	710,260,880	710,260,880
TOTAL NON CURRENT LIABILITIES		56,850,364,261	49,384,454,612
TOTAL FUNDS AND LIABILITIES		59,147,922,595	50,901,778,547

The notes on page 6 to 26 are an integral part to the Financial statements. The Financial statements set out on page 1-4 were signed on behalf of Board of Directors by:

D. NDEGWA WACHIRA BOARD CHAIRMAN

SHEM GICHIMU (ICPAK NO5878) CHIEF FINANCE OFFICER

CHARLES M. RINGERA BOARD SECRETARY/CEO









XIII. STATEMENT OF CHANGES IN NET ASSETS

		REVALUATION			
	ACCUMULATED	RESERVE	FUNDING		
Year ended 30 June 2016	FUND	(ASSETS)	PARTNERSHIPS	GOK GRANTS	TOTAL
	KSHS.	KSHS.	KSHS.	KSHS.	KSHS.
Opening balance	9,651,114,722		911,669,036	31,204,480,224	41,767,263,982
Surplus/ Capital for the year	559,326,490	710,260,880	489,603,260	5,858,000,000	7,617,190,630
Balance at the end of the year	10,210,441,212	710,260,880	1,401,272,296	37,062,480,224	49,384,454,612

	ACCUMULATED	REVALUATION	FUNDING		
Year ended 30 June 2017	FUND	RESERVE	PARTNERSHIPS	GOK GRANTS	TOTAL
	KSHS.	KSHS.	KSHS.	KSHS.	KSHS.
Opening balance	10,210,441,212	710,260,880	1,401,272,296	37,062,480,224	49,384,454,612
Surplus/ Capital for the year	1,107,010,900	0	481,072,424	5,877,826,325	7,465,909,649
Balance at the end of the year	11,317,452,112	710,260,880	1,882,344,720	42,940,306,549	56,850,364,261

During the year 2016/2017 the net increase in Equity was Kshs.7,465,909,649. This was as a result of a realized surplus of Kshs.1,107,010,900 and funding partnerships Kshs.481,072,424 including Technical Vocational Education Training and government grants of Kshs.5,877,826,325 for the year ended 30th June 2017.











XIV. STATEMENT OF CASH FLOWS FOR THE YEAR ENDED 30 JUNE 2017

		AS AT 30 JUNE 2017	AS AT 30 JUNE 2016
	Notes	KSHS.	KSHS.
CASH FLOWS FROM OPERATING ACTIVITIES			
RECEIPTS			
Recoveries from Loanees	22 & 25	3,226,769,211	-1,923,628,512
Income from Non -Exchange transactions-GOK Grants	6	465,055,500	375,055,500
Income from Exchange transactions	7	1,634,991,445	1,187,358,324
Stores	20	371,884	471,578
		5,327,188,039	-360,743,110
PAYMENTS			
Disbursements to Students	23	9,503,113,998	3,182,831,830
Bursaries& Postgraduate scholarships	8&9	265,300,000	216,100,000
Employee Costs	10	385,412,172	352,051,995
Rent Paid	11	45,660,731	43,287,620
Other operating exp[enses	11	246,441,654	198,082,148
Bank charges and commissions	13	74,601,872	62,629,913
Staff loans	21	2,818,291	1,936,295
Increased Accounts Receivables	19	29,580,518	-2,290,796
Payments to Suppliers	25	59,509,987	-19,899,990
Refunds to loanees	27	2,069,043	-98,859,991
		10,614,508,265	3,935,869,024
NET CASH FROM OPERATING ACTIVITIES		-5,287,320,226	-4,296,612,134
CASH FLOWS FROM INVESTING ACTIVITIES			
Asset Disposal	4	0	2,593,313
Purchase/Capitalization of Intangible Assets	3	-115,251,671	-5,553,922
Work in Progress (capitalized in FY 2017)	5	109,583,433	-13,988,587
Purchase of Property, Plant & Equipment	2	-74,160,256	-15,410,659
NET CASH FLOWS FROM INVESTING ACTIVITIES		-79,828,494	-32,359,855
CASH FLOWS FROM FINANCING ACTIVITIES			
Capitation received from G.O.K for Student Loans	28	6,177,826,325	6,158,000,000
Funds from Capitation transferred to TVET & Afya Elimu fund	29	-300,000,000	-300,000,000
Capitation received from Funding Partnerships	30	481,072,424	489,603,260
NET CASH FLOWS FROM FINANCING ACTIVITIES		6,358,898,749	6,347,603,260
Net Increase / (Decrease) in Cash		991,750,029	2,018,631,271
Cash and Cash Equivalents at the Beginning of the Period		2,499,220,269	622,117,623
CASH AND CASH EQUIVALENTS AT THE END OF THE PERIOD	31	3,490,970,298	2,499,220,269

The notes on page 6 to 26 are an integral part to the financial statements.







REPORT AND FINANCIAL STATEMENTS FOR THE YEAR EN

XV. STATEMENT OF COMPARISON OF BUDGET AND ACTUAL AMOUNTS YEAR ENDED 30 JUNE, 2017

	Explanation of Variance		ОК	ОК	Funds from GOK received Early hence income from short-term placements	Accrued Income from penalites	Fund mobilization affected by political dynamics due to election year	ОК		Freeze on employment hence no new staff	Reduced activities due to freeze on employment	ОК	Delay in implementation of the ERP project	Freeze on employment hence no new staff	ОК	
%	Achieved		100%	%86	215%	310%	72%	100%		61%	%09	%26	25%	38%	95%	-14%
Variance	Kshs.		0	64,445,188	-74,835,844	-61,926,937	70,025,502	-2,292,092		249,942,708	206,788,162	283,261,034	153,427,613	50,000,000	943,419,517	941,127,426
Actual	Kshs.		6,642,881,825	4,057,154,812	139,835,844	91,386,937	180,974,498	11,112,233,917		385,412,172	313,182,852	10,075,793,466	189,411,927	30,000,000	10,993,800,417	118,433,500
Final Budget	Kshs.		6,642,881,825	4,121,600,000	65,000,000	29,460,000	251,000,000	11,109,941,825		635,354,880	519,971,014	10,359,054,500	342,839,540	80,000,000	11,937,219,934	-827,278,109
Adjustments	Kshs.		0					0							0	0
Original Budget	Kshs.		6,642,881,825	4,121,600,000	65,000,000	29,460,000	251,000,000	11,109,941,825		635,354,880	519,971,014	10,359,054,500	342,839,540	80,000,000	11,937,219,934	-827,278,109
	Description	Sources of Finance	Government grants	Loan Recoveries	Investments	Other Incomes	Alternative Funding	Total	Expenses	Staff Expenses	Operating Expenses	Student Loans and Bursaries	Capital Expenditure	Staff loans	Total	Surplus/(Deficit)



•



•











Descrip	otion	Amount in Kshs.
Add:	Surplus as per budget expenditure 2016/2017	118,433,499.75
	Provision for bad debt in the year	112,776,549.87
	Assets acquisitioned in the year	189,412,427.26
	Staff loans given in the year	30,000,000.00
	Interest /ledgers fees accrued on loans	1,350,247,258.00
	Loans disbursed to students in the year	9,810,493,466.00
Less:	Provision for depreciation & amortization in the year	-88,396,165.36
	GOK funds/Recoveries/Alternative funds in the year	-10,415,956,135.30
Recond	ciled Budget surplus	1,107,010,900.22
Accour	nting surplus	1,107,010,900.23



Nelson Mandela













XVI. NOTES TO THE FINANCIAL **STATEMENTS**

1. SUMMARY OF SIGNIFICANT ACCOUNTING POLICIES

a. Statement of compliance and basis of preparation

The Board's financial statements have been prepared in accordance with and comply with International Public Sector Accounting Standards (IPSAS). The financial statements are presented in Kenya shillings (Kshs.), which is the functional and reporting currency of the Board. They are rounded off to the nearest shilling. The financial statements have been prepared on the basis of historical cost, unless stated otherwise. The cash flow statement is prepared using the indirect method. The financial statements are prepared on accrual basis.

The Public Sector Accounting Board (PSAB)

b. Declaration

The Public Finance Management (PFM) Act 2012 section 192 provided the setting up of the Public Sector Accounting standards Board (PSASB). The Cabinet Secretary National treasury, gazette members of the board through Gazette notice no.1199 of 28th February 2014, following the Board's approval on the adoption of the International Financial Reporting Standards (IFRS) for state organs operating as commercial Business entities and the International Public Sector Accounting Standards (IPSAS) for non-commercial entities, the entity has adopted the pronouncements made by the IPSAS board in preparation of its current year financial statements. The Board has adopted the International Public Sector Accounting Standards (IPSAS) for non-commercial entities.

c. Summary of Significant Accounting Policies

i. Revenue recognition

1. Revenue from non-exchange transactions -Transfers from other government entities -Revenues from non-exchange transactions with other government entities are measured at fair value and recognized on obtaining control of the asset (cash, goods, services and property) if the transfer is free from conditions and it is probable that the economic benefits or service potential related to the asset will flow to the entity and can be measured reliably. Fees are recognized as revenues when the event occurs and the asset recognition criteria are met.

2. Revenue from exchange transactions - Interest income on all loans advanced is recognized on the accruals basis.

ii. Budget information

Annual budget is prepared on the accrual basis, that is, all planned costs and income are presented in a single statement to determine the needs of the Board. As a result of the adoption of the accrual basis for budgeting purposes, there are no basis, timing or Board differences that would require reconciliation between the actual comparable amounts and the amounts presented as a separate additional financial statement in the statement of comparison of budget and actual amounts.

Taxes

iii. The tax rates and tax laws used to compute the amount are those that are enacted or substantively enacted, at the reporting date by the Kenya Revenue Authority.

Property, plant and equipment

iv. All property, plant and equipment are stated at cost less accumulated depreciation and impairment losses. Depreciation is on straight line basis. Cost includes expenditure that is directly attributable to the acquisition of the items. When significant parts of property, plant and equipment are required to be replaced at intervals, the Board recognizes such parts as individual assets with specific useful lives and depreciates them accordingly. Likewise, when a major inspection is performed, its cost is recognized in the carrying amount of the plant and equipment as a replacement if the recognition criteria are satisfied. All other repair and maintenance costs are recognized in surplus or deficit as incurred. Where an asset is acquired in a non-exchange transaction for nil or nominal consideration the asset is initially measured at its fair value. The annual rates for this purpose are: -

Category	Depreciation rate
Buildings	2.50%
Motor Vehicles	25.00%
Furniture	12.50%
Fixtures & Fittings	12.50%
Computers	33.33%
Office Equipment	12.50%















The Board has an operating lease. The payments are recognized as an operating expense in statement of financial performance.

vi. Intangible assets

Intangible assets acquired separately are initially recognized at cost. The cost of intangible assets acquired in a non-exchange transaction is their fair value at the date of the exchange. Following initial recognition, intangible assets are carried at cost less any accumulated amortization and accumulated impairment losses. Internally generated intangible assets, excluding capitalized development costs, are not capitalized and expenditure is reflected in surplus or deficit in the period in which the expenditure is incurred. The useful life of the intangible assets is assessed as finite.

vii. Inventories

Inventory is measured at cost upon initial recognition. Inventory received through non-exchange transactions (for no cost or for a nominal cost), the cost of the inventory is its fair value at the date of acquisition. Costs incurred in bringing each product to its present location and conditions are on raw materials and are accounted for using the weighted average cost method. After initial recognition, inventory is measured at the lower of cost and net replacement cost. Inventories are recognized as an expense when deployed for utilization or consumption in the ordinary course of operations of the Board.

viii Provisions: Contingent liabilities

. The Board do not recognize contingent liabilities, but discloses details of any contingencies in the notes to the financial statements, unless the possibility of an outflow of resources embodying economic benefits or service potential is remote.

ix. Changes in accounting policies and estimates

The Board recognize the effects of changes in accounting policy retrospectively. The effects of changes in accounting policy are applied prospectively if retrospective application is impractical.

x. Employee benefits - Retirement benefit plans

The Board operates a defined benefit staff retirement scheme for its employees. The scheme is administered by trustees and is funded from contributions from both the Board and employees at the rate of 20% and 10% of the basic salary respectively. The Board's contributions to the defined contribution retirement scheme are charged to the statement of financial performance in the year to which they relate. The Board and its employees also contribute to a statutory defined contribution pension scheme, the National Social Security Fund. The Board's contributions to the defined contribution scheme are charged to the statement of financial performance in the year to which they relate.

xi. Related parties

The Board regards a related party as a person or a Board with the ability to exert control individually or jointly, or to exercise significant influence over the Board, or vice versa.

a. Nature of related party relationships The entity is related to

- i. The National Government
- State Department Of University
 Education-Ministry of Education
- iii. Board of Directors
- iv. Key Management

Board of Directors

- 1. D. Ndegwa Wachira Chairman of the Board
- 2. Prof. Timothy Wachira Representing Private Universities
- 3. Prof. David Some Chief Executive Officer, CUE Jacqueline A. Mugo CEO Federation Of Kenya
- 4. Employers Ezra Magati – Alternate PS State Department
- 5. of Education
 Charles Onami Maranga Member
- 6. Prof. Richard Mibey Representing Public
- 7. Universities
 George K. Gichuru The National Treasury
- 8. Dr Habil O. Olaka CEO Kenya Bankers
- 9. Association
- 10. Grace Kemei Member
- 11. Charles Ringera Chief Executive Officer

Description	2017	2016
Board of Directors	8,305,066	8,802,087
Key Management	94,216,567	90,116,116

xii. Cash and cash equivalents

Cash and cash equivalents comprise cash on hand and cash at bank, short-term deposits on call and highly liquid investments with an original maturity of three months or less, which are readily





 \Rightarrow







convertible to known amounts of cash and are subject to insignificant risk of changes in value. Bank account balances include amounts held at various commercial banks at the end of the financial year.

xiii Comparative Figures

Where necessary, comparative figures have been

adjusted to conform to changes in presentation in the current year.

xiv. Adoption Of New And Revised Standards

Relevant new standards and amendments to published standards effective for the year ended 30 June 2017.

Standard	Impact
IPSAS 33: First time adoption of Accrual Basis IPSAS	(Effective for annual periods beginning on or January 1, 2017) HELB adopted IPSAS in the year ended 30 June 2017 and therefore provisions of first time adoption of accrual basis does not apply to HELB
IPSAS 34: Separate Financial Statements	(Effective for annual periods beginning on or January 1, 2017) HELB does not have any subsidiaries, joint ventures or investments and therefore the standard does not apply.
IPSAS 35: Consolidated Financial Statements	Effective for annual periods beginning on or January 1, 2017) HELB does not have any subsidiaries, joint ventures or investments and therefore the standard does not apply
IPSAS 36: Investments in Associates and Joint Ventures	HELB does not have investments in associates or joint ventures, therefore the standard does not apply
IPSAS 37: Joint Arrangements	(Effective for annual periods beginning on or January 1, 2017) HELB does not have an interest in a joint arrangement and therefore the standard does not apply
IPSAS 38: Disclosure of Interests in Other Entities	(Effective for annual periods beginning on or January 1, 2017) HELB does not have an interests in other entities and therefore the standard does not apply

xv. Significant judgments and sources of estimation uncertainty

1. Estimates and assumptions

The Board based its assumptions and estimates on parameters available when the consolidated financial statements were prepared. However, existing circumstances and assumptions about future developments may change due to market changes or circumstances arising beyond the control of the Board.

2. Useful lives and residual values

The useful lives and residual values of assets are assessed using the following indicators to inform potential future use and value from disposal:

- The condition of the asset based on the assessment of experts employed by the Board
- The nature of the asset, its susceptibility and adaptability to changes in technology and processes

- The nature of the processes in which the asset is deployed
- Availability of funding to replace the asset

3. Provisions

Provisions were raised and management determined an estimate based on the information available. Additional disclosure of these estimates of provisions is included in Note 2.













	2016-2017	2015-2016
Account number	KShs	KShs
1104823047	12,464,281.51	6,770,750.15
1104823225	102,359,587.11	3,310,292.36
1103266314	3,107,168.03	10,823,276.43
300040004	6,362,321.90	13,277,145.18
300040012	(721273.63)	(185,640)
300040047	2,832,894.30	1,888,782.60
01129061222800	15,385,715.09	4,241,505.00
5018216	6,720,789.83	2,980,365.00
0550293573408	465,638,337.48	7,866,044.00
108018264700	29,135,537.60	8,736,466.00
035000024971	10,447,173.85	6,454,459.00
1001060391100	3,670,031.12	4,654,317.00
0332084215001	303,960,075.38	305,122,323.00
1002247638	19,560,989.29	10,665,635.00
0011748527001	200,722.72	1,985,456.00
	981,124,351.58	388,591,716.72
200,000,000.00		-
100,000,000.00		100,000,000.00
300,000,000.00		100,000,000.00
	765,217,149.00	500,000,000.00
708,434,196.00		300,000,000.00
	0	-
	706,584,346.00	300,000,000.00
	-	200,000,000.00
	-	500,000,000.00
	7,661,949.00	9,056,480.00
	-	200,000,001.00
	2,187,897,641.00	2,009,056,481.00
<u>'</u>		
TD 300-0008013	20,000,000.00	-
1104722682	1,822,205.29	1,350,625.84
	95,094.50	131,986.00
	21,917,299.79	1,482,611.84
	31,005.00	90,000.00
	31,005.00	90,000.00
	3,490,970,297	2,499,220,269
	1104823047 1104823225 1103266314 300040004 300040012 300040047 01129061222800 5018216 0550293573408 108018264700 035000024971 1001060391100 0332084215001 1002247638 0011748527001 200,000,000.00 100,000,000.00 708,434,196.00	Account number KShs 1104823047 12,464,281.51 1104823225 102,359,587.11 1103266314 3,107,168.03 300040004 6,362,321.90 300040012 (721273.63) 300040047 2,832,894.30 01129061222800 15,385,715.09 5018216 6,720,789.83 0550293573408 465,638,337.48 108018264700 29,135,537.60 035000024971 10,447,173.85 1001060391100 3,670,031.12 0332084215001 303,960,075.38 1002247638 19,560,989.29 0011748527001 200,722.72 981,124,351.58 200,000,000.00 300,000,000.00 300,000,000.00 0 706,584,346.00 - - - 2,187,897,641.00 TD 300-0008013 20,000,000.00 1104722682 1,822,205.29 95,094.50 21,917,299.79







PROPERTY, PLANT AND EQUIPMENT AS AT 30 JUNE 2016

2.

•

ANNUAL REPORT AND FINANCIAL STATEMENTS FOR THE YEAR ENDED 30 JUNE 2017

DETAILS	LAND	BUILDING	MOTOR	EQUIPMENT	FURNITURE	FIXTURES & FITTINGS	COMPUTER	TOTAL
	KSHS	KSHS.	KSHS.	KSHS.	KSHS.	KSHS.	KSHS.	KSHS.
COST/VALUATION AT 1 JULY 2015	44,588,742	3,318,686	43,590,448	33,583,019	21,770,437	64,845,516	115,638,892	327,335,740
ADDITIONS	-	-	-	2,036,695	1,371,830	116,000	11,886,134	15,410,659
LESS: DISPOSALS/WRITE OFF	1	-	(1,850,000)	(180,780)	(368,700)	-	(185,500)	(2,584,980)
LESS: ACCUMULATED DEPRECIATION ON REVALUATION	1	(884,829)	(23,246,591)	(24,905,688)	(14,514,609)	(47,293,608)	(94,138,060)	(204,983,384)
REVALUATION LOSS						6,069,955		(6,069,955)
REVALUATION RESERVE	672,911,258	66,144	3,921,142	3,321,668	4,633,170		25,747,165	710,600,547
AT 30 JUNE 2016	717,500,000	2,500,001	22,414,999	13,854,914	12,892,128	11,597,953	58,948,631	839,708,627
AT 1 JULY 2015	1	884,829	23,246,591	24,905,688	14,514,608	47,293,608	94,138,060	204,983,383
LESS: ACCUMULATED DEPRECIATION ON REVALUATION	1	(884,829)	(23,246,591)	(24,905,688)	(14,514,609)	(47,293,608)	(94,138,060)	(204,983,384)
CHARGE FOR THE YEAR	•	50,000	5,603,750	1,731,864	1,611,516	1,449,744	19,647,579	30,094,453
AT 30 JUNE 2016	-	50,000	5,603,750	1,731,864	1,611,516	1,449,744	19,647,578	30,094,453
NET BOOK VALUE								
AT 30 JUNE 2016	717,500,000	2,450,001	16,811,249	12,123,050	11,280,613	10,148,209	39,301,053	809,614,174
AT 30 JUNE 2015	44,588,742	2,516,823	13,886,379	7,903,562	7,958,880	16,657,289	24,728,690	118,240,366











AT 30 JUNE 2017

DETAILS	LAND	BUILDING	MOTOR VEHICLES	EQUIPMENT	FURNITURE	FIXTURES & FITTINGS	COMPUTER EQUIPMENT	TOTAL
	KSHS	KSHS.	KSHS.	KSHS.	KSHS.	KSHS.	KSHS.	KSHS.
COST/VALUATION AT 1 JULY 2016	717,500,000	2,500,001	22,414,999	13,854,914	12,892,128	11,597,953	58,948,631	839,708,627
ADDITIONS	-	ı	19,855,000	6,854,731.74	2,980,265	29,741,497	14,728,761.98	74,160,256
AT 30 JUNE 2017	717,500,000	2,500,001	42,269,999	20,709,646	15,872,393	41,339,450	73,677,393	913,868,883
AT 1 JULY 2016	-	50,000	5,603,750	1,731,864	1,611,516	1,449,744	19,647,578	30,094,453
CHARGE FOR THE YEAR	1	50,000	10,567,500	2,588,706	1,984,049	5,167,431	24,556,675	44,914,361
AT 30 JUNE 2017	•	100,000	16,171,250	4,320,570	3,595,565	6,617,175	44,204,253	75,008,814
NET BOOK VALUE								
AT 30 JUNE 2017	717,500,000	2,400,001	26,098,750	16,389,076	12,276,829	34,722,275	29,473,140	838,860,069
AT 30 JUNE 2016	717,500,000	2,450,001	16,811,249	12,123,050	11,280,613	10,148,209	39,301,053	809,614,174





ANNUAL REPORT AND FINANCIAL STATEMENTS FOR THE YEAR ENDED 30 JUNE 2017 💳





3. INTANGIBLE ASSETS	30 June 2017	30 June 2016
	Kshs	Kshs
Cost at July 01, 2016	54,571,582	49,017,659
Additions	115,251,671	5,553,922
Total Cost as at June 30, 2017	169,823,253	54,571,582
Amortization		
At July 01, 2016	47,655,693	40,475,734
Amortization Charge for the year	43,481,804	7,179,959
At June 30 2017	91,137,498	47,655,693
NBV as at 30 June,2017	78,685,755	6,915,888

4. DISPOSAL OF ASSETS	30 June 2017	30 June 2016
	Kshs	Kshs
Cash proceeds -Motor Vehicles & Fixtures & Fittings	-	2,593,313
Book value of Assets disposed	-	(2,584,980)
Revaluation Loss on assets disposed	-	339,667
Disposal Profit/(Loss)	-	348,000

5. PROJECT	30 June 2017	30 June 2016
	Kshs	Kshs
ERP Project (Commissioned 27.01.2014)	109,583,433	95,594,846
Refurbishment of Offices (Commissioned FY 2016)	-	13,988,587
Transfer to PPE & Intangible assets	(109,583,433)	-
	-	109,583,433

6. INCOME FROM NON-EXCHANGE TRANSACTIONS	30 June 2017	30 June 2016
	Kshs	Kshs
GOK - Operations	228,055,500	183,055,500
GOK - Bursaries (University students)	137,000,000	92,000,000
GOK - Bursaries (TVET students)	100,000,000	100,000,000
	465,055,500	375,055,500

7. INCOME FROM EXCHANGE TRANSACTIONS	30 June 2017	30 June 2016
	Kshs	Kshs
Interest Income Student Loans	1,122,522,758	734,939,518
Income from Administrative Fees - Mature loans	129,345,000	138,022,000
Income from Administrative Fees - Unmature loans	98,379,500	103,225,000
Interest Income Investments	139,835,844	123,127,929
Interest Income Staff Loans	1,309,501	1,717,861
Debt collection fees	53,521,406	45,490,594
Miscellaneous Income	-	1,628,087
Miscellaneous Income Loan Forms	3,548,000	4,427,035
Miscellaneous Income Scholarship Forms	1,107,000	1,157,000
Miscellaneous Income Penalties Loanee Default	54,848,168	8,455,683









•	

Miscellaneous Income SMS	-	7,902
Miscellaneous Income Clearance Certificates	30,574,268	25,159,715
Profit on Asset Disposal	-	348,000
Decrease in Provision for Bad debts	112,776,550	-
	1,747,767,995	1,187,706,324

8. BURSARIES TO STUDENTS	30 June 2017	30 June 2016
	Kshs	Kshs
Bursaries to Undergraduate University Students	137,000,000	92,000,000
Bursaries to TVET Students	100,000,000	100,000,000
	237,000,000	192,000,000

9. POST GRADUATE SCHOLARSHIPS TO STUDENTS	30 June 2017	30 June 2016
	Kshs	Kshs
Post graduate scholarships to students	28,300,000	24,100,000
	28,300,000	24,100,000

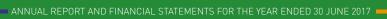
10. STAFF COSTS	30 June 2017	30 June 2016
	Kshs	Kshs
Staff Emoluments	310,115,091	289,115,643
Gratuity and Pension	33,638,399	31,121,912
Staff Welfare Expenses	11,204,376	4,307,965
Medical Expenses	25,852,924	17,538,311
Performance Contract Dynamics	3,580,007	2,911,294
Temporary Contract Staff	1,021,374	7,056,870
	385,412,172	352,051,995

11. OTHER OPERATING EXPENSES	30 June 2017	30 June 2016
	Kshs	Kshs
Telecommunication Expenses	17,912,221	15,732,776
Travelling Expenses	8,036,415	11,457,503
Fuel Consumption	1,773,665	1,696,133
Office Rent, Warehouse & Parking Charges	45,660,731	43,287,620
Insurance Expenses	2,282,591	1,836,732
Staff Training	24,251,072	20,728,900
Seminars and Conferences	20,734,813	10,507,217
Repair and Maintenance	2,323,853	2,186,379
Computer Hardware & Software Maintenance	51,797,904	23,723,211
Office Cleaning and Maintenance	1,441,792	962,053
Office Security Expenses	5,320,608	4,397,652
Office Tea	3,034,205	2,455,872
Office Flowers & Decorations	536,000	477,760
Official Entertainment	1,758,723	1,685,081
Subsistence Expenses	19,065,360	13,836,797
Contracted Professional Services	18,275,694	6,119,893
Staff Uniforms	529,347	147,392









Subscriptions to Professional Bodies	2,010,412	1,745,651
Newspapers, Journals, Periodicals & Library Books	780,320	858,870
Advertising, Publicity & Printing	43,515,775	51,670,695
Office Stationery & Accessories	9,179,969	7,903,895
Research & Fundraising	-	2,613,510
Disposal Consumables Stock items	-	261,237
Huduma Centre Costs	2,415,850	5,114,853
	282,637,319	231,407,682

12. BOARD MEMBERS EXPENSES	30 June 2017	30 June 2016
	Kshs	Kshs
Telephone Expenses	84,000	79,133
Chairman's Honoraria	960,000	778,667
Sitting Allowance	2,070,000	2,800,000
Subsistence & Travelling Allowances	4,049,257	3,321,860
Bonus	-	500,000
Training	803,437	786,600
Insurance	338,372	535,827
	8,305,066	8,802,087

13. BANK CHARGES & COMMISSIONS	30 June 2017	30 June 2016
	Kshs	Kshs
Bank Charges & Commissions	21,080,467	17,139,319
	21,080,467	17,139,319

14. DEBT COLLECTION FEES	30 June 2017	30 June 2016
	Kshs	Kshs
Debt Collection fees	53,521,405	45,490,594
	53,521,405	45,490,594

15. PROVISIONS FOR BAD AND DOUBTFUL DEBTS	30 June 2017	30 June 2016
	Kshs	Kshs
Provisions for the year	(112,776,550)	87,572,957
Bad Debts Waived	-	366,334
	(112,776,550)	87,939,291

16. AUDIT FEES	30 June 2017	30 June 2016
	Kshs	Kshs
Audit Fees	1,160,000	1,160,000
	1,160,000	1,160,000

17. CASH AND BANK BALANCES	30 June 2017	30 June 2016
	Kshs	Kshs
Kenya Commercial Bank	119,753,242	22,254,945
Citibank	9,195,216	15,165,928
Cooperative Bank	15,385,715	4,241,505









_
(43)
ヘヤノ

Barclays Bank	6,720,790	2,980,365
Equity Bank	465,638,337	7,866,044
Standard Chartered	29,135,538	8,736,466
National Bank of Kenya	3,670,031	4,654,317
Family Bank	10,447,174	6,454,459
Chase Bank	303,960,075	305,122,323
KCB Savings & Loans	95,095	131,986
Jamii Bora Bank	200,723	1,985,456
NIC Bank	19,560,989	10,665,635
Housing Finance	20,000,000	-
Cash in Hand	31,005	90,000
	1,003,793,930	390,349,428

18. SHORT TERM PLACEMENTS	30 June 2017	30 June 2016
	Kshs	Kshs
Family Bank	-	200,000,000
Chase Bank	100,000,000	100,000,000
KCB LTD	706,584,346	300,000,000
Cooperative Bank	708,434,196	300,000,000
National Bank	965,217,149	500,000,000
KCB Savings and Loans	7,661,949	9,056,480
Equity Bank	-	-
Housing Finance	-	500,000,000
Jamii Bora Bank	-	200,000,001
	2,487,897,641	2,109,056,481

19. ACCOUNTS RECEIVABLE AND PREPAYMENTS	30 June 2017	30 June 2016
	Kshs	Kshs
PREPAYMENTS & DEPOSITS		
Hospital Deposit	725,000	725,000
Utilities & Rent Deposit	9,654,848	2,701,303
Prepayments	-	10,027
Sub - Total	10,379,848	3,436,330

OTHER ACCOUNTS RECEIVABLE		
Staff Imprest	142,855	331,850
Staff Salary Advances	218,836	166,765
Medical Over expenditure	2,561,089	3,129,370
Accrued Interest on Investment	17,816,939	6,324,799
Other Accounts Receivable	18,119,459	6,269,394
	49,239,026	19,658,508
Less: Provision for Bad & Doubtful Debt	(2,461,951)	(982,925)
	46,777,075	18,675,583







ANNUAL REPORT AND FINANCIAL STATEMENTS FOR THE YEAR ENDED 30 JUNE 2017

20. INVENTORIES	30 June 2017	30 June 2016
	Kshs	Kshs
Consumable Stores	3,091,175	3,463,058
	3,091,175	3,463,058
21. STAFF LOANS	30 June 2017	30 June 2016
	Kshs	Kshs
Staff Car Loans	9,985,949	10,227,838
Staff House Loan	159,424,437	156,364,256
	169,410,386	166,592,095
22. MATURED LOANS TO STUDENTS	30 June 2017	30 June 2016
22. PINTONED BONNS TO STODEN IS	Kshs	Kshs
Balance brought forward	27,836,611,765	25,912,983,253
Add: Mature loans during the year -Partnership Funds	4,922,299,387	4,820,680,072
Transfer to Unmatured Loans (See Note 37)	(4,614,919,919)	-
	28,143,991,233	30,733,663,325
Add: Accrued interest in the year	1,122,522,758	734,939,518
User Charges on mature loans	129,345,000	138,022,000
Penalties on matured Loans	54,848,168	-
	29,450,707,159	31,606,624,843
Less: Loan recovery during the year - GOK	(4,057,154,812)	(3,917,191,051)
	25,393,552,347	27,689,433,792
Add: Overpaid Loans movement	27,749,480	98,859,991
Refunds during the year	29,818,523	48,317,982
	25,451,120,350	27,836,611,765
Less: Provision for bad & doubtful debts	(1,272,556,018)	(1,386,811,594)
	24,178,564,333	26,449,800,171

 $The \ movement \ of \ loans \ from \ matured \ to \ Unmatured \ of \ Ksh \ 4.6 \ Billion \ was \ done \ after \ data \ was \ moved \ to \ the \ new \ ERP \ System$ and the difference noted at the time of reports extraction.

However the movement did not affect the financial position of the board as at 30/06/2017 as both belong to non-current assets.

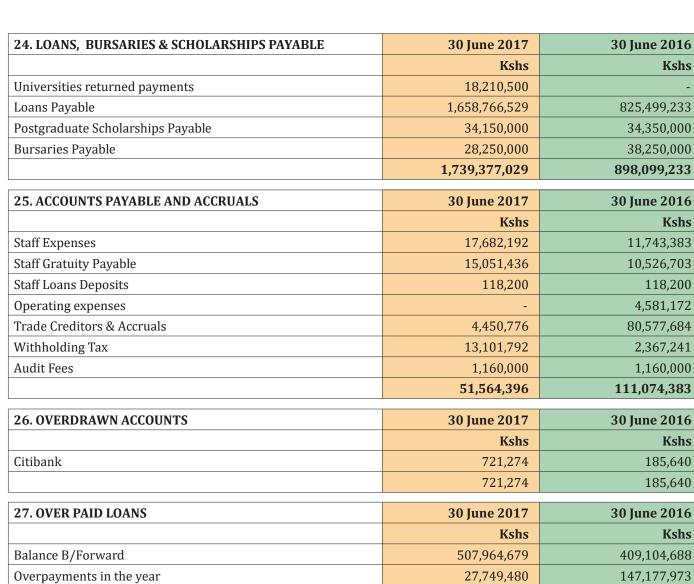
23. LOANS TO STUDENTS NOT YET MATURED	30 June 2017	30 June 2016
	Kshs	Kshs
Balance brought forward-Unmatured loans	20,837,728,235	17,656,832,700
Add: Loans awarded during the year - GOK	9,408,683,300	7,363,654,600
Loans awarded during the year - Partnership Funds	401,810,166	637,921,007
Transferred from Matured Loans (See Note 37)	4,614,919,919	-
	35,263,141,620	25,658,408,307
Less: Mature loans during the year	(4,922,299,387)	(4,820,680,072)
	30,340,842,233	20,837,728,235











Refunds in the year	(29,818,523)	(48,317,982)
	505,895,636	507,964,679
28. GOVERNMENT GRANTS	30 June 2017	30 June 2016
	Kshs	Kshs
Balance B/Forward (GOK Funds)	37,962,480,224	31,804,480,224
Capitation received in the year for Students Loans	6,177,826,325	6,158,000,000
	44,140,306,549	37,962,480,224
Capitation for TVET Fund	(892,000,000)	(592,000,000)
Partnership with Afya Elimu Fund	(308,000,000)	(308,000,000)
	42,940,306,549	37,062,480,224

29. CUMULATIVE TRANSFERS FROM GOK GRANTS TO FUNDS	30 June 2017	30 June 2016
	Kshs	Kshs
Capitation for TVET Fund	892,000,000	592,000,000
Partnership with Afya Elimu Fund	308,000,000	308,000,000
	1,200,000,000	900,000,000







ANNUAL REPORT AND FINANCIAL STATEMENTS FOR THE YEAR ENDED 30 JUNE 2017 💻

Capitation for TVET Fund 892,000,000 592,000,000 Afya Elimar Fund 602,080,000 592,000,000 Training Revolving Fund 162,478,750 125,500,000 ITELE Education Fund 3,023,345 1,649,409 Students Loans - Kenya Revenue Authority Revolving Fund 2,000,000 2,000,000 Students Loans - Tinderet Education Fund 2,000,000 2,000,000 Students Loans - Digital Divide Data Fund 15,300,000 6,700,000 Students Loans - Offmenuity Health Promotion Fund 5,748,500 1,758,000 Students Loans - Tenwek Hospital Training Fund 1,080,000 280,000 Students Loans - Tenwek Hospital Training Fund 2,000,000 27,000,000 Students Loans - Tenwek Hospital Training Fund 1,080,000 280,000 Students Loans - Students Loans - Students Loans - Tenwek Fund 2,000,000 27,000,000 Students Loans - Students Loans - Students Loans - Tilpanie West Fund 4,000,000 20,000,000 Students Loans - Awendo Education Fu	30. CUMULATIVE PARTNERSHIP FUNDS AS AT 30/06/2017	30 June 2017	30 June 2016
Afya Elimu Fund 602,080,000 522,460,000 Training Revolving Fund 162,478,750 125,500,000 Students Loans - Kenya Revenue Authority Revolving Fund 2,000,000 2,000,000 Students Loans - Kenya Revenue Authority Revolving Fund 2,000,000 2,000,000 Students Loans - Tinderet Education Fund 58,624,887 58,624,887 Students Loans - Digital Divide Data Fund 15,300,000 6,700,000 Students Loans - Community Health Promotion Fund 5,748,500 1,758,000 Students Loans - Community Health Promotion Fund 1,080,000 280,000 Students Loans - Susia County Fund 2,800,000 27,000,000 Students Loans - Susia County Fund 2,800,000 1,000,000 Students Loans - Susia County Fund 40,000,000 9,000,000 Students Loans - Stakamega County Fund 9,000,000 9,000,000 Students Loans - Starchuonyo Education Fund 10,800,000 10,000,000 Students Loans - Stirba Constituency Fund 3,384,000 Students Loans - Stirba Corporation 1,787,400 Students Loans - Stirba Corporation 1,787,400		Kshs	Kshs
Training Revolving Fund 162,478,750 125,500,000 HELB Education Fund 3,028,345 1,649,409 Students Loans - Kenya Revenue Authority Revolving Fund 2,000,000 2,000,000 Students Loans - Tinderet Education Fund 2,000,000 2,000,000 Students Loans - Digital Divide Data Fund 15,300,000 6,700,000 Students Loans - Tenwek Hospital Training Fund 1,788,000 280,000 Students Loans - Tenwek Hospital Training Fund 2,800,000 1,000,000 Students Loans - Tenwek Hospital Training Fund 2,800,000 1,000,000 Students Loans - Tigania West Fund 2,800,000 1,000,000 Students Loans - Hagnia West Fund 9,000,000 9,000,000 Students Loans - Starachuonyo Education Fund 9,000,000 9,000,000 Students Loans - Stembe North Education Fund 10,800,000 1,800,000 Students Loans - Stikizito Vocational Training Institute 33,84,000 1,800,000 Students Loans - Stikizito Vocational Training Institute 1,787,400 - Students Loans - Alc Kijabe 2,000,000 - Students Loans - Alc Kijabe 30,000,000	Capitation for TVET Fund	892,000,000	592,000,000
HELB Education Fund 3,028,345 1,649,409 Students Loans - Kenya Revenue Authority Revolving Fund 20,000,000 20,000,000 Students Loans - Tinderet Education Fund 2,000,000 2,000,000 Students Loans - MOEST Foreign Universities Fund 58,624,887 58,624,887 Students Loans - Digital Divide Data Fund 15,300,000 6,700,000 Students Loans - Emwek Hospital Training Fund 1,800,000 22,000,000 Students Loans - Busia County Fund 2,800,000 1,000,000 Students Loans - Tigania West Fund 2,800,000 1,000,000 Students Loans - Stankamega County Fund 40,000,000 20,000,000 Students Loans - Stankamega County Fund 9,000,000 9,000,000 Students Loans - Stankamega County Fund 40,000,000 9,000,000 Students Loans - Starchuonyc Education Fund 10,800,000 10,800,000 Students Loans - Starchuonyc Education Fund 3,384,000 1 Students Loans - St Kizito Vocational Training Institute 732,838 Students Loans - St Kizito Vocational Training Institute 1,862,347,20 1,401,272,296 Students Loans - Alt Kija	Afya Elimu Fund	602,080,000	522,460,000
Students Loans - Kenya Revenue Authority Revolving Fund 20,000,000 2,000,000 Students Loans - Tinderet Education Fund 2,000,000 2,000,000 Students Loans - Digital Divide Data Fund 15,300,000 6,700,000 Students Loans - Digital Divide Data Fund 1,788,500 1,758,000 Students Loans - Tenwek Hospital Training Fund 1,080,000 280,000 Students Loans - Tenwek Hospital Training Fund 2,800,000 27,000,000 Students Loans - Tenwek Hospital Training Fund 40,000,000 27,000,000 Students Loans - Tenwek Hospital Training Fund 40,000,000 20,000,000 Students Loans - Tigania West Fund 9,000,000 20,000,000 Students Loans - Starachonyo Education Fund 9,000,000 9,000,000 Students Loans - Starachuonyo Education Fund 10,800,000 10,800,000 Students Loans - Starachuonyo Education Fund 3,384,000 - Students Loans - Stikizio Vocational Training Institute 732,838 - Students Loans - Stikizia Vocational Training Institute 732,838 - Students Loans - Ale Kijabe 2,000,000 - Students Loans - Awendo	Training Revolving Fund	162,478,750	125,500,000
Students Loans - Tinderet Education Fund 2,000,000 2,000,000 Students Loans - MOEST Foreign Universities Fund 58,624,887 58,624,887 Students Loans - Digital Divide Data Fund 15,300,000 6,700,000 Students Loans - Community Health Promotion Fund 5,748,500 1,758,000 Students Loans - Tigania West Fund 1,080,000 27,000,000 Students Loans - Busia County Fund 2,800,000 1,000,000 Students Loans - Igamia West Fund 9,000,000 2,000,000 Students Loans - Stanas - Kakamega County Fund 40,000,000 2,000,000 Students Loans - Igembe North Education Fund 9,000,000 9,000,000 Students Loans - Staric Stanas - Stanas	HELB Education Fund	3,028,345	1,649,409
Students Loans - MOEST Foreign Universities Fund 58,624,887 58,624,887 Students Loans - Digital Divide Data Fund 15,300,000 6,700,000 Students Loans - Community Health Promotion Fund 5,748,500 1,758,000 Students Loans - Tenwek Hospital Training Fund 1,080,000 280,000 Students Loans - Busia County Fund 27,000,000 27,000,000 Students Loans - Rakamega County Fund 40,000,000 20,000,000 Students Loans - Rakamega County Fund 40,000,000 9,000,000 Students Loans - Rarachuonyo Education Fund 10,800,000 10,800,000 Students Loans - St Kizito Vocational Training Institute 732,838 - Students Loans - St Kizito Vocational Training Institute 732,838 - Students Loans - St Kizito Vocational Training Institute 732,838 - Students Loans - Alic Kijabe 2,000,000 - Students Loans - Alic Kijabe 2,000,000 2,500,000 Students Loans - Awendo Education Fund 2,500,000 2,500,000 Students Loans - MOEK GRANTS TO FUNDS IN THE YEAR 30 June 2017 30 June 2016 Students Loans - MOEK Fround	Students Loans - Kenya Revenue Authority Revolving Fund	20,000,000	20,000,000
Students Loans - Digital Divide Data Fund 15,300,000 6,700,000 Students Loans - Community Health Promotion Fund 5,748,500 1,758,000 Students Loans - Tenwek Hospital Training Fund 1,080,000 280,000 Students Loans - Busia County Fund 2,700,000 1,000,000 Students Loans - Stakamega County Fund 40,000,000 20,000,000 Students Loans - Igembe North Education Fund 9,000,000 9,000,000 Students Loans - Stakath Withi Constituency Fund 3,384,000 - Students Loans - Stak Kizto Vocational Training Institute 73,283 - Students Loans - Simba Corporation 1,787,400 - Students Loans - Simba Corporation 1,787,400 - Students Loans - Alk Kijabe 2,000,000 - Students Loans - Alk Kijabe 2,000,000 2,500,000 Students Loans - Awendo Education Fund 2,500,000 2,500,000 31.TRANSFERS FROM GOK GRANTS TO FUNDS IN THE YEAR 30 June 2017 30 June 2016 Rysh Kshs Kshs Capitation for TVET Fund 300,000,000 300,000,000 32. PARTNERSHIP	Students Loans - Tinderet Education Fund	2,000,000	2,000,000
Students Loans - Community Health Promotion Fund 5,748,500 1,758,000 Students Loans - Tenwek Hospital Training Fund 1,080,000 220,000 Students Loans - Busia County Fund 27,000,000 1,000,000 Students Loans - Tigania West Fund 40,000,000 20,000,000 Students Loans - Rakamega County Fund 40,000,000 9,000,000 Students Loans - Indrack Nithi Constituency Fund 10,800,000 10,800,000 Students Loans - St Kizito Vocational Training Institute 732,838 - Students Loans - Shibiz Corporation 1,787,400 - Students Loans - Shibiz Corporation 1,787,400 - Students Loans - AliC Kijabe 2,000,000 - Students Loans - AliC Kijabe 2,000,000 - Students Loans - Awendo Education Fund 2,500,000 2,500,000 Students Loans - Awendo Education Fund 2,500,000 2,500,000 Students Loans - Awendo Education Fund 30 June 2017 30 June 2016 Startenship with Afya Elimu Fund 208,000,000 92,000,000 Partnership with Afya Elimu Fund 300,000,000 92,000,000 <tr< td=""><td>Students Loans - MOEST Foreign Universities Fund</td><td>58,624,887</td><td>58,624,887</td></tr<>	Students Loans - MOEST Foreign Universities Fund	58,624,887	58,624,887
Students Loans - Tenwek Hospital Training Fund 1,080,000 280,000 Students Loans - Busia County Fund 27,000,000 27,000,000 Students Loans - Tigania West Fund 2,800,000 1,000,000 Students Loans - Igambe North Education Fund 9,000,000 9,000,000 Students Loans - Igambe North Education Fund 10,800,000 10,800,000 Students Loans - Starachuonyo Education Fund 10,800,000 10,800,000 Students Loans - Stivito Vocational Training Institute 732,838 - Students Loans - Stikizito Vocational Training Institute 732,838 - Students Loans - Simba Corporation 1,787,400 - Students Loans - All Kijabe 2,000,000 2,500,000 31. TRANSFERS FROM GOK GRANTS TO FUNDS IN THE YEAR 30 June 2017 30 June 2016 Kshs Kshs Kshs Capitation for TVET Fund 300,000,000 300,000,000 32. PARTNERSHIP FUNDS RECEIVED IN THE Y	Students Loans - Digital Divide Data Fund	15,300,000	6,700,000
Students Loans - Busia County Fund 27,000,000 27,000,000 Students Loans - Tigania West Fund 2,800,000 1,000,000 Students Loans - Kakamega County Fund 40,000,000 20,000,000 Students Loans - Igembe North Education Fund 9,000,000 9,000,000 Students Loans - Starachuonyo Education Fund 10,800,000 10,800,000 Students Loans - Tharaka Nithi Constituency Fund 3,334,000 - Students Loans - St Kizito Vocational Training Institute 732,838 - Students Loans - St Kizito Vocational Training Institute 732,838 - Students Loans - Simba Corporation 1,787,400 - Students Loans - Taita Taveta 20,000,000 - Students Loans - Alex Kighe 2,000,000 2,500,000 Tutal Loans - Awendo Education Fund 2,500,000 2,500,000 31.TRANSFERS FROM GOK GRANTS TO FUNDS IN THE YEAR 30 June 2017 30 June 2016 Respitation for TVET Fund 300,000,000 92,000,000 Partnership with Afya Elimu Fund 50,000 300,000,000 32. PARTNERSHIP FUNDS RECEIVED IN THE YEAR 30 June 2017 30 June 2016<	Students Loans - Community Health Promotion Fund	5,748,500	1,758,000
Students Loans - Tigania West Fund 2,800,000 1,000,000 Students Loans - Kakamega County Fund 40,000,000 20,000,000 Students Loans - Igembe North Education Fund 9,000,000 9,000,000 Students Loans - Karachuonyo Education Fund 10,800,000 10,800,000 Students Loans - Strizito Vocational Training Institute 732,838 - Students Loans - Strizito Vocational Training Institute 732,838 - Students Loans - Strizito Vocational Training Institute 732,838 - Students Loans - Strizita Taveta 20,000,000 - Students Loans - Alc Kijabe 2,000,000 - Students Loans - Awendo Education Fund 2,500,000 2,500,000 Students Loans - Awendo Education Fund 2,500,000 2,500,000 31. TRANSFERS FROM GOK GRANTS TO FUNDS IN THE YEAR 30 June 2017 30 June 2017 Students Loans - Tye Fund 300,000,000 92,000,000 Partnership with Afya Elimu Fund - 208,000,000 Partnership With Afya Elimu Fund 30 June 2017 30 June 2016 Sty PARTNERSHIP FUNDS RECEIVED IN THE YEAR 30 June 2017 30	Students Loans - Tenwek Hospital Training Fund	1,080,000	280,000
Students Loans - Kakamega County Fund 40,000,000 20,000,000 Students Loans - Igembe North Education Fund 9,000,000 9,000,000 Students Loans - Karachuonyo Education Fund 10,800,000 10,800,000 Students Loans - Tharaka Nithi Constituency Fund 3,384,000 - Students Loans - St Kizito Vocational Training Institute 732,838 - Students Loans - St Kizito Vocational Training Institute 1,787,400 - Students Loans - St Kizito Vocational Training Institute 20,000,000 - Students Loans - St Kizito Vocational Training Institute 20,000,000 - Students Loans - St Kizito Vocational Training Institute 20,000,000 - Students Loans - St Kizito Vocational Training Institute 20,000,000 - Students Loans - Alc Kijabe 2,000,000 - Students Loans - Alc Kijabe 2,000,000 2,500,000 31.TRANSFERS FROM GOK GRANTS TO FUNDS IN THE YEAR 30 June 2017 30 June 2016 Restrict From Gok GRANTS TO FUNDS IN THE YEAR 30 June 2017 30,000,000 Partnership with Afya Elimu Fund 30,000,000 300,000,000 32. PARTNERSHIP	Students Loans - Busia County Fund	27,000,000	27,000,000
Students Loans - Igembe North Education Fund 9,000,000 9,000,000 Students Loans - Karachuonyo Education Fund 10,800,000 10,800,000 Students Loans - Tharaka Nithi Constituency Fund 3,384,000 - Students Loans - St Kizito Vocational Training Institute 732,838 - Students Loans - Simba Corporation 1,787,400 - Students Loans - Taita Taveta 2,000,000 - Students Loans - Alc Kijabe 2,000,000 2,500,000 Students Loans - Awendo Education Fund 2,500,000 2,500,000 31. TRANSFERS FROM GOK GRANTS TO FUNDS IN THE YEAR 30 June 2017 30 June 2016 Capitation for TVET Fund 300,000,000 92,000,000 Partnership with Afya Elimu Fund 500,000,000 92,000,000 32. PARTNERSHIP FUNDS RECEIVED IN THE YEAR 30 June 2017 30 June 2016 Capitation for TVET Fund 300,000,000 92,000,000 Afya Elimu Fund 79,620,000 92,000,000 Afya Elimu Fund 36,978,750 - HELB Education Fund 1,378,936 1,095,373 Students Loans - MOEST Foreign Universities	Students Loans - Tigania West Fund	2,800,000	1,000,000
Students Loans - Karachuonyo Education Fund 10,800,000 Students Loans - Tharaka Nithi Constituency Fund 3,384,000 Students Loans - St Kizito Vocational Training Institute 732,838 Students Loans - Simba Corporation 1,787,400 Students Loans - Taita Taveta 20,000,000 Students Loans - AIC Kijabe 2,500,000 Students Loans - Awendo Education Fund 2,500,000 31. TRANSFERS FROM GOK GRANTS TO FUNDS IN THE YEAR 30 June 2017 Capitation for TVET Fund 300,000,000 Partnership with Afya Elimu Fund - 2. PARTNERSHIP FUNDS RECEIVED IN THE YEAR 30 June 2017 30 June 2017 30 June 2016 Kshs Kshs Capitation for TVET Fund 300,000,000 300,000,000 300,000,000 32. PARTNERSHIP FUNDS RECEIVED IN THE YEAR 30 June 2017 30 June 2016 Kshs Kshs Capitation for TVET Fund 300,000,000 92,000,000 Afya Elimu Fund 79,620,000 289,345,000 Training Revolving Fund 1,378,936 1,095,373 Students Loans - Digital Divide Data Fund <td>Students Loans - Kakamega County Fund</td> <td>40,000,000</td> <td>20,000,000</td>	Students Loans - Kakamega County Fund	40,000,000	20,000,000
Students Loans - Tharaka Nithi Constituency Fund 3,384,000 - Students Loans - St Kizito Vocational Training Institute 732,838 - Students Loans - Simba Corporation 1,787,400 - Students Loans - Taita Taveta 20,000,000 - Students Loans - AIC Kijabe 2,000,000 2,500,000 Students Loans - Awendo Education Fund 2,500,000 2,500,000 1,882,344,720 1,401,272,296 31. TRANSFERS FROM GOK GRANTS TO FUNDS IN THE YEAR 30 June 2017 30 June 2016 Kshs Kshs Kshs Capitation for TVET Fund 300,000,000 92,000,000 Partnership with Afya Elimu Fund - 208,000,000 32. PARTNERSHIP FUNDS RECEIVED IN THE YEAR 30 June 2017 30 June 2016 Kshs Kshs Kshs Capitation for TVET Fund 30,000,000 92,000,000 Afya Elimu Fund 79,620,000 92,000,000 Afya Elimu Fund 36,787,50 - Telle Be ducation Fund 36,787,50 - Students Loans - MOEST Foreign Universities Fund 8,600,000 <td>Students Loans - Igembe North Education Fund</td> <td>9,000,000</td> <td>9,000,000</td>	Students Loans - Igembe North Education Fund	9,000,000	9,000,000
Students Loans - St Kizito Vocational Training Institute 732,838 - Students Loans - Simba Corporation 1,787,400 - Students Loans - Taita Taveta 20,000,000 - Students Loans - AIC Kijabe 2,000,000 2,500,000 Students Loans - Awendo Education Fund 2,500,000 2,500,000 1,882,344,720 1,401,272,296 31. TRANSFERS FROM GOK GRANTS TO FUNDS IN THE YEAR 30 June 2017 30 June 2016 Kshs Kshs Kshs Capitation for TVET Fund 300,000,000 92,000,000 Partnership with Afya Elimu Fund - 208,000,000 32. PARTNERSHIP FUNDS RECEIVED IN THE YEAR 30 June 2017 30 June 2016 Kshs Kshs Kshs Capitation for TVET Fund 300,000,000 92,000,000 Afya Elimu Fund 79,620,000 289,345,000 Training Revolving Fund 1,378,936 1,095,373 Students Loans - MOEST Foreign Universities Fund 8,600,000 6,700,000 Students Loans - Digital Divide Data Fund 8,600,000 6,700,000 Students Loans - Tenwek H	Students Loans - Karachuonyo Education Fund	10,800,000	10,800,000
Students Loans - Simba Corporation 1,787,400 - Students Loans - Taita Taveta 20,000,000 - Students Loans - AIC Kijabe 2,000,000 2,500,000 Students Loans - Awendo Education Fund 2,500,000 2,500,000 1,882,344,720 1,401,272,296 31. TRANSFERS FROM GOK GRANTS TO FUNDS IN THE YEAR 30 June 2017 30 June 2016 Kshs Kshs Kshs Capitation for TVET Fund 300,000,000 92,000,000 Partnership with Afya Elimu Fund - 208,000,000 32. PARTNERSHIP FUNDS RECEIVED IN THE YEAR 30 June 2017 30 June 2016 Kshs Kshs Kshs Capitation for TVET Fund 300,000,000 92,000,000 Afya Elimu Fund 79,620,000 289,345,000 Training Revolving Fund 36,978,750 - HELB Education Fund 1,378,936 1,095,373 Students Loans - MOEST Foreign Universities Fund - 58,624,887 Students Loans - Digital Divide Data Fund 8,600,000 6,700,000 Students Loans - Tenwek Hospital Training Fund 80	Students Loans - Tharaka Nithi Constituency Fund	3,384,000	-
Students Loans - Taita Taveta 20,000,000 - Students Loans - AIC Kijabe 2,000,000 2,500,000 Students Loans - Awendo Education Fund 2,500,000 2,500,000 1,882,344,720 1,401,272,296 31. TRANSFERS FROM GOK GRANTS TO FUNDS IN THE YEAR 30 June 2017 30 June 2016 Kshs Kshs Kshs Capitation for TVET Fund 300,000,000 92,000,000 Partnership with Afya Elimu Fund - 208,000,000 32. PARTNERSHIP FUNDS RECEIVED IN THE YEAR 30 June 2017 30 June 2016 Kshs Kshs Kshs Capitation for TVET Fund 300,000,000 92,000,000 Afya Elimu Fund 79,620,000 289,345,000 Training Revolving Fund 36,978,750 - HELB Education Fund 1,378,936 1,095,373 Students Loans - MOEST Foreign Universities Fund - 58,624,887 Students Loans - Digital Divide Data Fund 8,600,000 6,700,000 Students Loans - Tenwek Hospital Training Fund 800,000 280,000 Students Loans - Busia County Fund <t< td=""><td>Students Loans - St Kizito Vocational Training Institute</td><td>732,838</td><td>-</td></t<>	Students Loans - St Kizito Vocational Training Institute	732,838	-
Students Loans - AIC Kijabe 2,000,000 - Students Loans - Awendo Education Fund 2,500,000 2,500,000 1,882,344,720 1,401,272,296 31. TRANSFERS FROM GOK GRANTS TO FUNDS IN THE YEAR 30 June 2017 30 June 2016 Kshs Kshs Kshs Capitation for TVET Fund 300,000,000 92,000,000 Partnership with Afya Elimu Fund - 208,000,000 32. PARTNERSHIP FUNDS RECEIVED IN THE YEAR 30 June 2017 30 June 2016 Kshs Kshs Kshs Capitation for TVET Fund 300,000,000 92,000,000 Afya Elimu Fund 79,620,000 289,345,000 Training Revolving Fund 36,978,750 - HELB Education Fund 1,378,936 1,095,373 Students Loans - MOEST Foreign Universities Fund 8,600,000 6,700,000 Students Loans - Digital Divide Data Fund 8,600,000 6,700,000 Students Loans - Tenwek Hospital Training Fund 800,000 280,000 Students Loans - Busia County Fund 20,000,000 27,000,000 Students Loans - Kakamega County Fund	Students Loans -Simba Corporation	1,787,400	-
Students Loans - Awendo Education Fund 2,500,000 2,500,000 1,882,344,720 1,401,272,296 31. TRANSFERS FROM GOK GRANTS TO FUNDS IN THE YEAR 30 June 2017 30 June 2016 Kshs Kshs Kshs Capitation for TVET Fund 300,000,000 92,000,000 Partnership with Afya Elimu Fund - 208,000,000 300,000,000 300,000,000 300,000,000 32. PARTNERSHIP FUNDS RECEIVED IN THE YEAR 30 June 2017 30 June 2016 Kshs Kshs Kshs Capitation for TVET Fund 300,000,000 92,000,000 Afya Elimu Fund 79,620,000 289,345,000 Training Revolving Fund 36,978,750 - HELB Education Fund 1,378,936 1,095,373 Students Loans - MOEST Foreign Universities Fund 8,600,000 6,700,000 Students Loans - Digital Divide Data Fund 8,600,000 1,758,000 Students Loans - Tenwek Hospital Training Fund 800,000 280,000 Students Loans - Busia County Fund 27,000,000 Students Loans - Kakamega County Fund 20,000,000 <td>Students Loans - Taita Taveta</td> <td>20,000,000</td> <td>-</td>	Students Loans - Taita Taveta	20,000,000	-
1,882,344,720 1,401,272,296 31. TRANSFERS FROM GOK GRANTS TO FUNDS IN THE YEAR 30 June 2017 30 June 2016 Kshs	Students Loans - AIC Kijabe	2,000,000	-
31. TRANSFERS FROM GOK GRANTS TO FUNDS IN THE YEAR 30 June 2017 Residual Kests Resi	Students Loans - Awendo Education Fund	2,500,000	2,500,000
Capitation for TVET Fund300,000,00092,000,000Partnership with Afya Elimu Fund-208,000,000300,000,000300,000,00032. PARTNERSHIP FUNDS RECEIVED IN THE YEAR30 June 201730 June 2016KshsKshsKshsCapitation for TVET Fund300,000,00092,000,000Afya Elimu Fund79,620,000289,345,000Training Revolving Fund36,978,750-HELB Education Fund1,378,9361,095,373Students Loans - MOEST Foreign Universities Fund-58,624,887Students Loans - Digital Divide Data Fund8,600,0006,700,000Students Loans - Tenwek Hospital Training Fund800,0001,758,000Students Loans - Busia County Fund800,000280,000Students Loans - Kakamega County Fund20,000,000-Students Loans - Tigania West Fund1,800,0001,000,000		1,882,344,720	1,401,272,296
Capitation for TVET Fund300,000,00092,000,000Partnership with Afya Elimu Fund-208,000,000300,000,000300,000,00032. PARTNERSHIP FUNDS RECEIVED IN THE YEAR30 June 201730 June 2016KshsKshsKshsCapitation for TVET Fund300,000,00092,000,000Afya Elimu Fund79,620,000289,345,000Training Revolving Fund36,978,750-HELB Education Fund1,378,9361,095,373Students Loans - MOEST Foreign Universities Fund-58,624,887Students Loans - Digital Divide Data Fund8,600,0006,700,000Students Loans - Tenwek Hospital Training Fund800,0001,758,000Students Loans - Busia County Fund800,000280,000Students Loans - Kakamega County Fund20,000,000-Students Loans - Tigania West Fund1,800,0001,000,000	31. TRANSFERS FROM GOK GRANTS TO FUNDS IN THE YEAR	30 June 2017	30 June 2016
Partnership with Afya Elimu Fund - 208,000,000 320,000,000 300,000,000 300,000,000 32. PARTNERSHIP FUNDS RECEIVED IN THE YEAR 30 June 2017 30 June 2016 Kshs Kshs Kshs Capitation for TVET Fund 300,000,000 92,000,000 Afya Elimu Fund 79,620,000 289,345,000 Training Revolving Fund 36,978,750 - HELB Education Fund 1,378,936 1,095,373 Students Loans - MOEST Foreign Universities Fund 58,624,887 Students Loans - Digital Divide Data Fund 8,600,000 6,700,000 Students Loans - Community Health Promotion Fund 3,990,500 1,758,000 Students Loans - Busia County Fund 800,000 280,000 Students Loans - Kakamega County Fund 20,000,000 - Students Loans - Tigania West Fund 1,800,000 1,000,000		Kshs	Kshs
300,000,000 300,000,000 32. PARTNERSHIP FUNDS RECEIVED IN THE YEAR 30 June 2017 30 June 2016 Kshs Kshs Kshs Capitation for TVET Fund 300,000,000 92,000,000 Afya Elimu Fund 79,620,000 289,345,000 Training Revolving Fund 36,978,750 - HELB Education Fund 1,378,936 1,095,373 Students Loans - MOEST Foreign Universities Fund - 58,624,887 Students Loans - Digital Divide Data Fund 8,600,000 6,700,000 Students Loans - Community Health Promotion Fund 3,990,500 1,758,000 Students Loans - Tenwek Hospital Training Fund 800,000 280,000 Students Loans - Busia County Fund - 27,000,000 Students Loans - Kakamega County Fund 20,000,000 - Students Loans - Tigania West Fund 1,800,000 1,000,000	Capitation for TVET Fund	300,000,000	92,000,000
32. PARTNERSHIP FUNDS RECEIVED IN THE YEAR Rights Capitation for TVET Fund Afya Elimu Fund Training Revolving Fund Training Fund Training Revolving Fund Training Fund Training Revolving Fund Training Fund Training Revolving Fund Training Fund T	Partnership with Afya Elimu Fund	-	208,000,000
KshsKshsCapitation for TVET Fund300,000,00092,000,000Afya Elimu Fund79,620,000289,345,000Training Revolving Fund36,978,750-HELB Education Fund1,378,9361,095,373Students Loans - MOEST Foreign Universities Fund-58,624,887Students Loans - Digital Divide Data Fund8,600,0006,700,000Students Loans - Community Health Promotion Fund3,990,5001,758,000Students Loans - Tenwek Hospital Training Fund800,000280,000Students Loans - Busia County Fund-27,000,000Students Loans - Kakamega County Fund20,000,000-Students Loans - Tigania West Fund1,800,0001,000,000		300,000,000	300,000,000
KshsKshsCapitation for TVET Fund300,000,00092,000,000Afya Elimu Fund79,620,000289,345,000Training Revolving Fund36,978,750-HELB Education Fund1,378,9361,095,373Students Loans - MOEST Foreign Universities Fund-58,624,887Students Loans - Digital Divide Data Fund8,600,0006,700,000Students Loans - Community Health Promotion Fund3,990,5001,758,000Students Loans - Tenwek Hospital Training Fund800,000280,000Students Loans - Busia County Fund-27,000,000Students Loans - Kakamega County Fund20,000,000-Students Loans - Tigania West Fund1,800,0001,000,000	32. PARTNERSHIP FUNDS RECEIVED IN THE YEAR	30 June 2017	30 Iune 2016
Afya Elimu Fund 79,620,000 289,345,000 Training Revolving Fund 36,978,750 - HELB Education Fund 1,378,936 1,095,373 Students Loans - MOEST Foreign Universities Fund - 58,624,887 Students Loans - Digital Divide Data Fund 8,600,000 6,700,000 Students Loans - Community Health Promotion Fund 3,990,500 1,758,000 Students Loans - Tenwek Hospital Training Fund 800,000 280,000 Students Loans - Busia County Fund - 27,000,000 Students Loans - Kakamega County Fund 20,000,000 - Students Loans - Tigania West Fund 1,800,000 1,000,000		,	-
Afya Elimu Fund 79,620,000 289,345,000 Training Revolving Fund 36,978,750 - HELB Education Fund 1,378,936 1,095,373 Students Loans - MOEST Foreign Universities Fund - 58,624,887 Students Loans - Digital Divide Data Fund 8,600,000 6,700,000 Students Loans - Community Health Promotion Fund 3,990,500 1,758,000 Students Loans - Tenwek Hospital Training Fund 800,000 280,000 Students Loans - Busia County Fund - 27,000,000 Students Loans - Kakamega County Fund 20,000,000 - Students Loans - Tigania West Fund 1,800,000 1,000,000		Kshs	1/2112
Training Revolving Fund 36,978,750 - HELB Education Fund 1,378,936 1,095,373 Students Loans - MOEST Foreign Universities Fund - 58,624,887 Students Loans - Digital Divide Data Fund 8,600,000 6,700,000 Students Loans - Community Health Promotion Fund 3,990,500 1,758,000 Students Loans - Tenwek Hospital Training Fund 800,000 280,000 Students Loans - Busia County Fund - 27,000,000 Students Loans - Kakamega County Fund 20,000,000 - Students Loans - Tigania West Fund 1,800,000 1,000,000	Capitation for TVET Fund		
HELB Education Fund 1,378,936 1,095,373 Students Loans - MOEST Foreign Universities Fund - 58,624,887 Students Loans - Digital Divide Data Fund 8,600,000 Students Loans - Community Health Promotion Fund 3,990,500 Students Loans - Tenwek Hospital Training Fund 800,000 Students Loans - Busia County Fund - 27,000,000 Students Loans - Kakamega County Fund 20,000,000 - Students Loans - Tigania West Fund 1,800,000 1,000,000	-	300,000,000	92,000,000
Students Loans - MOEST Foreign Universities Fund-58,624,887Students Loans - Digital Divide Data Fund8,600,0006,700,000Students Loans - Community Health Promotion Fund3,990,5001,758,000Students Loans - Tenwek Hospital Training Fund800,000280,000Students Loans - Busia County Fund-27,000,000Students Loans - Kakamega County Fund20,000,000-Students Loans - Tigania West Fund1,800,0001,000,000	Afya Elimu Fund	300,000,000 79,620,000	92,000,000
Students Loans - Digital Divide Data Fund8,600,0006,700,000Students Loans - Community Health Promotion Fund3,990,5001,758,000Students Loans - Tenwek Hospital Training Fund800,000280,000Students Loans - Busia County Fund-27,000,000Students Loans - Kakamega County Fund20,000,000-Students Loans - Tigania West Fund1,800,0001,000,000	Afya Elimu Fund Training Revolving Fund	300,000,000 79,620,000 36,978,750	92,000,000 289,345,000 -
Students Loans - Community Health Promotion Fund3,990,5001,758,000Students Loans - Tenwek Hospital Training Fund800,000280,000Students Loans - Busia County Fund-27,000,000Students Loans - Kakamega County Fund20,000,000-Students Loans - Tigania West Fund1,800,0001,000,000	Afya Elimu Fund Training Revolving Fund HELB Education Fund	300,000,000 79,620,000 36,978,750	92,000,000 289,345,000 - 1,095,373
Students Loans - Tenwek Hospital Training Fund800,000280,000Students Loans - Busia County Fund-27,000,000Students Loans - Kakamega County Fund20,000,000-Students Loans - Tigania West Fund1,800,0001,000,000	Afya Elimu Fund Training Revolving Fund HELB Education Fund Students Loans - MOEST Foreign Universities Fund	300,000,000 79,620,000 36,978,750 1,378,936	92,000,000 289,345,000 - 1,095,373 58,624,887
Students Loans - Busia County Fund-27,000,000Students Loans - Kakamega County Fund20,000,000-Students Loans - Tigania West Fund1,800,0001,000,000	Afya Elimu Fund Training Revolving Fund HELB Education Fund Students Loans - MOEST Foreign Universities Fund Students Loans - Digital Divide Data Fund	300,000,000 79,620,000 36,978,750 1,378,936 - 8,600,000	92,000,000 289,345,000 - 1,095,373 58,624,887 6,700,000
Students Loans - Kakamega County Fund20,000,000-Students Loans - Tigania West Fund1,800,0001,000,000	Afya Elimu Fund Training Revolving Fund HELB Education Fund Students Loans - MOEST Foreign Universities Fund Students Loans - Digital Divide Data Fund Students Loans - Community Health Promotion Fund	300,000,000 79,620,000 36,978,750 1,378,936 - 8,600,000 3,990,500	92,000,000 289,345,000 - 1,095,373 58,624,887 6,700,000 1,758,000
Students Loans - Tigania West Fund 1,800,000 1,000,000	Afya Elimu Fund Training Revolving Fund HELB Education Fund Students Loans - MOEST Foreign Universities Fund Students Loans - Digital Divide Data Fund Students Loans - Community Health Promotion Fund Students Loans - Tenwek Hospital Training Fund	300,000,000 79,620,000 36,978,750 1,378,936 - 8,600,000 3,990,500	92,000,000 289,345,000 - 1,095,373 58,624,887 6,700,000 1,758,000 280,000
	Afya Elimu Fund Training Revolving Fund HELB Education Fund Students Loans - MOEST Foreign Universities Fund Students Loans - Digital Divide Data Fund Students Loans - Community Health Promotion Fund Students Loans - Tenwek Hospital Training Fund Students Loans - Busia County Fund	300,000,000 79,620,000 36,978,750 1,378,936 - 8,600,000 3,990,500 800,000	92,000,000 289,345,000 - 1,095,373 58,624,887 6,700,000 1,758,000 280,000
4,000,000	Afya Elimu Fund Training Revolving Fund HELB Education Fund Students Loans - MOEST Foreign Universities Fund Students Loans - Digital Divide Data Fund Students Loans - Community Health Promotion Fund Students Loans - Tenwek Hospital Training Fund Students Loans - Busia County Fund Students Loans - Kakamega County Fund	300,000,000 79,620,000 36,978,750 1,378,936 - 8,600,000 3,990,500 800,000 - 20,000,000	92,000,000 289,345,000 - 1,095,373 58,624,887 6,700,000 1,758,000 280,000 27,000,000









Students Loans - Karachuonyo Education Fund	-	6,800,000
Students Loans - Tharaka Nithi Constituency Fund	3,384,000	-
Students Loans - St Kizito Vocational Training Institute	732,838	-
Students Loans -Simba Corporation	1,787,400	-
Students Loans - Taita Taveta	20,000,000	-
Students Loans - AIC Kijabe	2,000,000	-
Students Loans - Awendo Education Fund	-	1,000,000
	481,072,424	489,603,260
33. CASH AND CASH EQUIVALENTS	30 June 2017	30 June 2016
	Kshs	Kshs
Cash and Bank Balances	1,003,793,930	390,349,428
Short Term Investments	2,487,897,641	2,109,056,481
Overdrawn Accounts	(721,274)	(185,640)
	3,490,970,297	2,499,220,269
34. ACCUMULATED FUND	30 June 2017	30 June 2016
	Kshs	Kshs
Balance as at July 01	10,210,441,212	9,651,114,722
Surplus for the Year	1,107,010,900	559,326,490
Balance as at June 30	11,317,452,112	10,210,441,212
35. ACCUMULATED PROVISIONS FOR DOUBTFUL DEBTS	30 June 2017	30 June 2016
	Kshs	Kshs
Balance B/Forward	1,387,383,854	1,300,177,231
Add: Provisions for the year	(112,776,550)	87,572,957
Less: Loans Waived	0	(366,334)
	1,274,607,304	1,387,383,854
36. REVALUATION RESERVE ON ASSETS	30 June 2017	30 June 2016
	Kshs	Kshs
Revaluation reserve b/f	710,260,880	-
Revaluation reserve on revalued assets	-	710,600,547
Revaluation on disposed assets	-	(339,667)
	710,260,880	710,260,880

37. CONTINGENT LIABILITY

Litigation is in process against the Board relating to a dispute with a company that alleges that the Board has encroached on its land. The information usually required by IPSAS 19, Provisions, Contingent Liabilities and Continent Assets, is not disclosed, on the grounds that it can be expected to prejudice seriously the outcome of the litigation. The Board is of the opinion that the claim can be successfully defended by Higher Education Loans Board.

38. INTERNATIONAL RELATIONS

The Board is a member of the Association of African Higher Education Financing Agencies (AAHEFA).

39. LEGAL STATUS

The Board is a state corporation domiciled and established in Kenya under the Higher Education Loan Board Act Cap213A of 1995 and administered under the state Corporation Act of 1986 under the Ministry of Education in the Government of the Kenya.







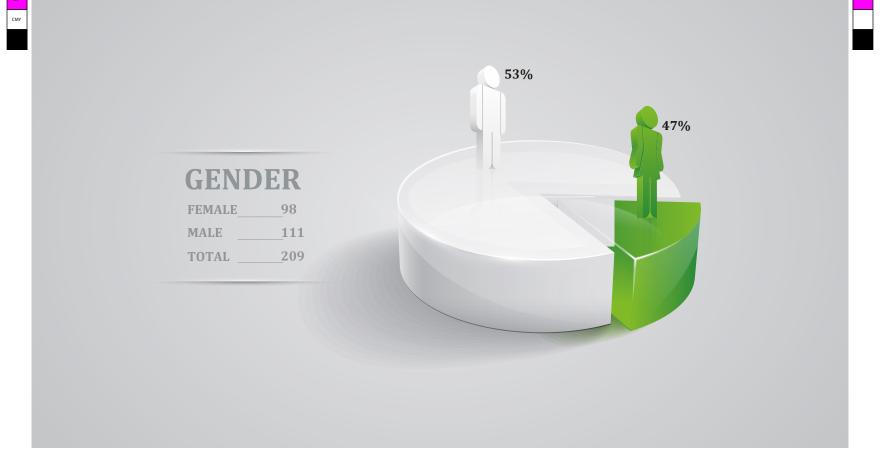




40. NUMBER OF STAFF

The Board had two hundred and nine (209) members of staff as at 30th June 2017. 114 staff were on permanent and pensionable terms and 95 on contract.

Ethnicity	Board Members	%	Senior Management	%	Other staff	%
Borana					1	0.51%
Embu			1	7.14%	5	2.55%
Giriama					1	0.51%
Kalenjin	3	27.3%	1	7.14%	32	16.33%
Kamba			2	14.29%	16	8.16%
Kisii	2	18.2%	3	21.43%	17	8.67%
Kikuyu	3	27.3%	4	28.57%	35	17.86%
Kuria					8	4.08%
Luhya	1	9.1%	2	14.29%	25	12.76%
Luo	1	9.1%			29	14.80%
Meru	1	9.1%	1	7.14%	18	9.18%
Masaai					3	1.53%
Pokot					1	0.51%
Samburu					2	1.02%
Taita					1	0.51%
Somali					1	0.51%
Turkana					1	0.51%
Total	11	100.00%	14	100.00%	196	100.00%



















Litigation is in process against the Board relating to a dispute with a company that alleges that the Board has encroached on its land. The information usually required by IPSAS 19, Provisions, Contingent Liabilities and Continent Assets, is not disclosed, on the grounds that it can be expected to prejudice seriously the outcome of the litigation. The Board is of the opinion that the claim can be successfully defended by Higher Education Loans Board.

38. INTERNATIONAL RELATIONS

The Board is a member of the Association of African Higher Education Financing Agencies (AAHEFA).

39. LEGAL STATUS

The Board is a state corporation domiciled and established in Kenya under the Higher Education Loan Board Act Cap213A of 1995 and administered under the state Corporation Act of 1986 under the Ministry of Education in the Government of the Kenva.

Financial Risk Management

i. Market Risk

HELB does not own any financial instruments in foreign currency hence it is not exposed to market

ii. Price Risk

HELB does not hold any financial instruments subject to price risk.

iii. Cash flow and fair value interest rate risk

HELB collects banks and place funds in twelve banks that have all been approved by The National Treasury. This spreads the risk.

iv. Credit Risk

This arises from cash and cash equivalents and short-term placements with banks and financial

institutions as well as credit exposures from outstanding receivables, students' loans, and committed transactions. Credit risk is the risk that counterparty will default on its contractual obligations resulting in financial loss to the Board. Credit risk relating to students' loans is managed by Head of Operations and the others are managed by Head of Finance. Non performing student loans are forwarded to debt collectors for recovery and to Credit Reference Bureaus for listing. In regard to banks and financial institutions, HELB operates with banks and financial institution approved by The National Treasury.



Teachers open the door, but you must enter by yourself.

Chinese Proverh














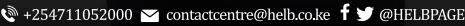


YOU ARE A STEP AWAY FROM ACHIEVING YOUR DREAMS, L HELB HELP

If you're salaried and looking to further your studies, go ahead and apply for a Continuing Education Loan.

> Undergraduate • Masters PhD

Apply on www.helb.co.ke today.









(





XVII.PROGRESS ON FOLLOW UP OF AUDITOR RECOMMENDATIONS

The following is the summary of issues raised by the external auditor, and management comments that were provided to the auditor. We have nominated focal persons to resolve the various issues as shown below with the associated time frame within which we expect the issues to be resolved.

Reference No. on the external audit Report	Issue / Observations from Auditor	Management comments	Focal Point person to resolve the issue	Status	Timeframe
1	Ownership of land LR No.209/13515	Matter taken up by our parent Ministry.	Chief Executive Officer	Not resolved	Not defined
2	Recoverability of mature loans amounting to Kshs.8,859,371,482 as at 30/6/2016	Measures put in place to recover outstanding loans. The loans are progressively decreasing.	Chief Executive Officer	Not resolved	Not defined
3	Access to Funds held at Chase Bank which is under statutory management.	Central bank is working towards the bank becoming fully operational by 30/9/2017.	Chief Executive Officer	Not resolved	Not defined

D. NDEGWA WACHIRA CHAIRMAN CHARLES M. RINGERA BOARD SECRETARY/CEO













Appendix 1: PROJECTS IMPLEMENTED BY THE ENTITY

ANNUAL REPORT AND FINANCIAL STATEMENTS FOR THE YEAR ENDED 30 JUNE 2017

 $\label{thm:projects} \mbox{Projects implemented by the State Corporation/ SAGA Funded by development partners.}$

Project title	Project Number		Period/ duration	Donor	Separate donor reporting required as per the donor agreement (Yes/No)	
1	NIL	NIL	NIL	NIL	NIL	NIL

Appendix 2: INTER-ENTITY TRANSFERS

	ENTITY NAME:	HIGHER EDUCATION LOA	NS BOARD	
		om the State Department of		
	FY 16/17			
a.	Recurrent Grants			
		Bank Statement Date	Amount (KShs)	Indicate the FY to which the amounts relate
1	Operations grant	8/26/2016	228,055,500.00	2016/2017
2	Bursary to Students	8/26/2016	237,000,000.00	2016/2017
3	Capitation	8/26/2016	159,944,500.00	2016/2017
4	Capitation	9/30/2016	1,035,720,456.25	2016/2017
5	Capitation	12/16/2016	1,660,720,456.00	2016/2017
6	Capitation	02/13/2017	1,660,720,456.00	2016/2017
7	Capitation	03/29/2017	1,660,720,456.00	2016/2017
		Total	6,642,881,824.25	











Appendix 3: RECORDING OF TRANSFERS FROM OTHER GOVERNMENT ENTITIES

Name of the MDA/Donor Transferring the funds	Date received			Where Recorded/recognized	ed/recog	nized			
	as per bank statement	Nature: Recurrent/ Development/ Others	Total Amount - KES	Statement of Financial Performance	Capital Fund	Deferred Income	Receivables	Others – Revolving Fund	Total Transfers during the Year
Ministry of Public Service, Youth & Gender Affairs	11/22/2016	Others- Revolving fund	36,978,750.00	1	1	1	1	36,978,750.00	36,978,750.00
County government of Kakamenga	3/15/2017	Others- Revolving fund	20,000,000.00		-	-		20,000,000.00	20,000,000.00
County government of Taita Taveta	6/6/2017	Others- Revolving fund	20,000,000.00	:	-		-	20,000,000.00	20,000,000.00
Tigania west constituency Fund	10/14/2016	Others- Revolving fund	1,800,000.00		1		1	1,800,000.00	1,800,000.00
Tharaka Nithi constituency Fund	26/01/2017	Others- Revolving fund	3,384,000.00		1			3,384,000.00	3,384,000.00
Total			82,162,750.00					82,162,750.00	82,162,750.00











